# **TVS Supply Chain Solutions**

Logistics | India

**IPO** | 09 August 2023



# **Global Supply Chain Solutions Provider**

# **About the Company**

TVS Supply Chain Solutions (TVSCS), part of the TVS mobility group is one of the fastest growing integrated supply chain solutions provider managing large and complex supply chains across multiple industries in India and select global markets through customized tech-enabled solutions. TVSCS provide solutions and services to meet the customers' supply chain management and logistics requirements spanning the entire value chain from sourcing to consumption and include sourcing and procurement, transportation, in-plant logistics, aftermarket fulfillment, ocean and air freight forwarding, spare parts logistics and engineering support. TVSCS global customers included 72 'Fortune Global 500 2022' companies, while Indian customers included 25 'Fortune Global 500 2022' companies.

# Strong Diversified Revenue Segment Adapting Technology, Process and Domain **Capabilities**

TVSCS offers its services in two seaments namely integrated supply chain solutions (ISCS); and network solutions (NS). The company's client list includes companies in the Automotive, Defence, Engineering, FMCG, Rail, FMCG, Utilities, E-commerce, and Healthcare industry. They have developed long-term relationships with a number of their clients, which has provided resilience to their revenue and profitability and some of their customers spans out for 7-15 years average...

### **Superior Growth Ahead**

TVSCS operate at the forefront of a rapidly expanding logistics industry in India that is expected to grow to US\$385 billion by Fiscal 2027 at a CAGR of 13% from US\$205 billion in Fiscal 2022 according to the Redseer Report. Growth will be primarily driven by strong underlying economic growth led by domestic manufacturing, consumer spending, urbanization, favorable regulatory environment, digital economy and improvements in India's transportation infrastructure as well as Government initiatives such as 'Make in India', production linked incentives (PLI) schemes and government tenders for domestically manufactured goods and the continued geographical diversification by global companies of their logistics needs to reduce dependence on China.

The global 3PL market is a highly fragmented, underpenetrated market with abundant growth potential. In 2021, 3PLs accounted for US\$1.37 trillion (or 12.2%) of total global logistics cost at US\$11.3 trillion which was up from 10% in pre-pandemic 2019. The top 50 global 3PLs with 2021 revenues ranging from US\$2.7 billion to US\$40.8 billion, only account for just over a third of the global 3PL market. This provides ample room for 3PLs such as TVS Supply Chain Solutions to continue to grow and scale the ranks in global supply chain management and aims to become among the top 50 players globally in the next few years.

TVSCS provide specialized solutions to reduce complexity in our customers supply chains by using technology, data analytics and execution experience building tailor-made solutions. It applies technology to each key part of the supply chain to enable three key advantages to existing traditional supply chains: flexibility, intelligence, and efficiency.

## **Financials in Brief**

On the financial front, TVSCS reported a total income of Rs6933.6 Crs, Rs9249.7 Crs and Rs10235.3 Crs for FY21, FY22 and FY23 respectively. It reported ebitda of Rs 442.3 Crs, Rs667.1 Crs and Rs706.6 Crs for the aforementioned periods respectively. For FY23, TVSCS has recorded EPS of Rs.1 recovering to profitability from the loss it reported in the previous years.

# **Our View**

TVSCS operates an asset light business model and operates through leases with its network partners and clients. It has a long and consistent track record of successful integration of 20 acquisitions supplementing their operations to support capabilities and customer acquisition. The margin trend is improving y-o-y and expected to smoothen further as the company is focusing on C3 framework - Customer, Capability and Country with outsourcing trend and presence in high growth sectors. The issue is priced at 10.5 times based on its NAV of 18.89 as of 31 Mar 2023 and with good legacy parentage, tech enabled and process driven solution company and retirement of debt from IPO proceeds to improve net margins, we recommend a SUBSCRIBE to the issue for long term rewards.

IPO Details	
Price Band (Rs)	187-197
Face Value (Rs)	1
Issue Open/Closing Date	10-Aug-23/14-Aug-23
Fresh Issues (mn)	30.46
OFS (mn)	14.21
Total Issue (mn)	44.67
Minimum Bid Qty. (Nos)	76
Issue Size (Rs bn)*	8.80
QIB / HNI / Retail	75%/15%/10%
Implied Market Cap (Rs bn)*	87.5

\*At higher band

#### Object of the Issue

- Repayment of outstanding borrowings
- **General Corporate Purposes**

#### **Strenaths**

- Reputed business group and experienced management team.
- A truly global multinational providing supply chain solution in various continents of the world.
- Diversified revenue base across industries.
- Long term renewal relationship with customers.
- Logistics industry to grow at 13% CAGR over the next few years

### **Key Risk**

- 70% of revenues are from global operations, slowdown in global trade could impact revenues
- Unorganised and competitive industry
- Foreign exchange rate fluctuations could hamper marains.

Shareholding (%)	Pre-Issue	Post-Issue
Promoters	46.7	43.4
Others	53.4	56.6

#### **Key Financials**

recy i irrairciais			
(Rs Cr)	FY21	FY22	FY23
Revenue	6,934	9,250	10,235
EBITDA	442	667	707
EBITDA Margin (%)	6.4	7.2	6.9
PAT	(76.3)	(45.8)	41.8
PAT Margin (%)	(1.1)	(0.5)	0.4
EPS (Rs)	(2.3)	(1.4)	1.0
RocE (%)	(4.6)	6.7	7.6
RoE (%)	(15.2)	(6.9)	5.5
NAV per share	14.9	21.0	18.9
Net Worth	491	714	724
Gross Debt	1,548	1,764	1,989

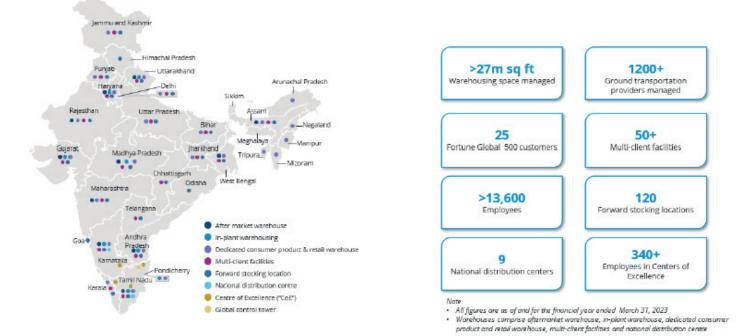
Source: RHP: Noote: \* "based on FY23 annualized nos"

**Senior Research Analyst:** Vikas Jain

Contact: (022) 41681371 Email: vikas.i.jain@relianceada.com

# Reliance securities

# Exhibit 1: Snapshot of our presence and scale in India



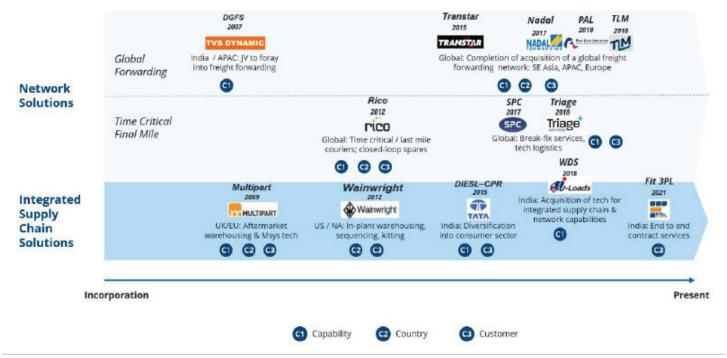
Source: RHP

Exhibit 2: Snapshot of our globle presence and scale



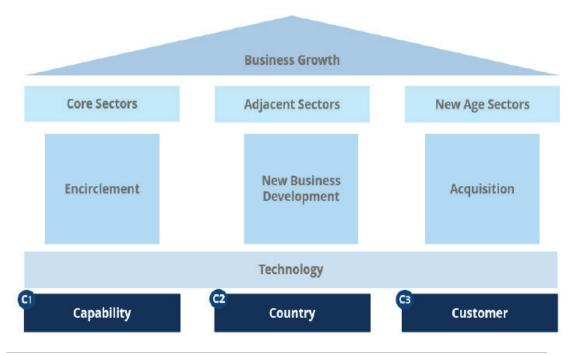
Source: RHP

Exhibit 3: Key acquisitions along with the 'Cs' (i.e. Customer, Country and Capability) acquired



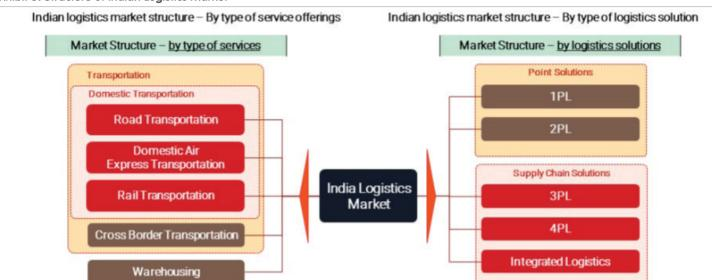
Source: RHP

Exhibit 4: 'C3 Framework'



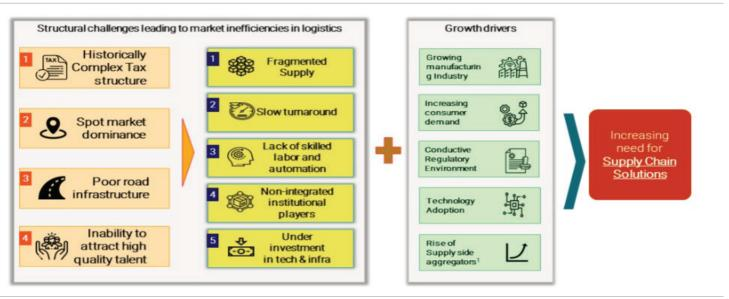
Source: RHP

**Exhibit 5: Stracture of Indian Logistics Market** 



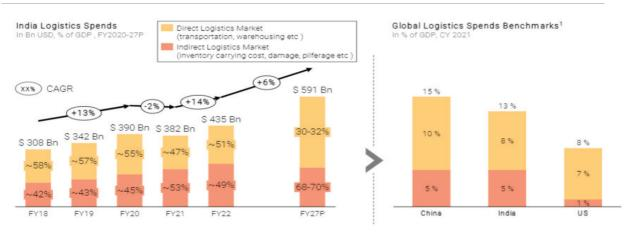
Source: RHP, RedSeer Research, RedSeer Analysis

**Exhibit 6: Indian Logistics Market Characteristics and Grwoth Drivers** 



Source: RHP, RedSeer Research

Exhibit 7: Logistics market is large and projected to grow sustainably for next five year



Source: RHP, Chamber of Commerce - India, Report on Logistics, India Economics Survey 2017-18, 2019-20, 2021-22, RedSeer Estimates

Exhibit 8: Total Logistics Spends - India, China and the US (CY2018-2026P, in Bn USD)



Source: RHP, RedSeer Research, RedSeer Analysis

Exhibit 9: Direct Logistics Spends in India (FY2020-2027P)



Source: RHP, RedSeer Research and RedSeer Estimates

**Exhibit 10: Supply Solutions (SCS) Market** 



Source: RHP, RedSeer Analysis, RedSeer Research

5



Exhibit 11: Supply Chain Solutions Market - Key Industry Segements

Industry	Market size -FY22 (US\$ Bn)	% logistics spend	% logistics spend on SCS	SCS Market - FY22 (US\$ Bn)	SCS market - FY27 (US\$ Bn)	CAGR FY2022 2027P
Automotive	~137	4.7-5.2%	35-45%	2.9-3.4	6.2-6.7	15-17%
Industrial	~229	4.2-4.7%	10-15%	1.0-1.5	3.8-4.3	25-27%
Consumer Goods <sup>1</sup>	~128	5.3-5.8%	14-18%	1.1-1.6	2.6-3.1	18-20%
Organised B & M retail	~80	2.5-3.0%	15-20%	0.2-0.7	1.4-1.9	30-35%
eCommerce	~56	4.7-5.2%	~100%	2.4-2.9	8-8.5	25-27%
Textile & apparel	~90	3.9-4.4%	15-20%	0.2-0.7	2.0-2.5	38-40%
IT, Telecom and BPM	~175	1.9-2.4%	15-20%	0.4-0.9	0.8-1.3	11-13%
Healthcare	~54	2.7-3.2%	22-27%	0.1-0.6	0.3-0.8	19-21%
Others <sup>2</sup>	~295	3.5-5%	4-5%	0.3-0.8	0.7-1.2	12-14%
Total SCS Market				₹10.1-10.6	₹27-29	22-24%
Total (ex. ecommerce)				7.5-7.7	20-21	20-22%

Supply Chain Solutions market from non-eCommerce industries is projected to grow from \$7.5-7.7Bn to \$ \$20-21Bn (increase of \$13-14 Bn) by Fiscal 2027

Source: RHP, RedSeer Analysis, RedSeer Research

6



## **Disclaimer:**

Reliance Securities Limited (RSL), the broking arm of Reliance Capital is one of the India's leading retail broking houses. Reliance Capital is amongst India's leading and most valuable financial services companies in the private sector. Reliance Capital has interests in asset management and mutual funds, life and general insurance, commercial finance, equities and commodities broking, wealth management services, distribution of financial products, private equity, asset reconstruction, proprietary investments and other activities in financial services. The list of associates of RSL is available on the website www.reliancecapital.co.in. RSL is registered as a Research Analyst under SEBI (Research Analyst) Regulations, 2014

General Disclaimers: This Research Report (hereinafter called 'Report') is prepared and distributed by RSL for information purposes only. The recommendations, if any, made herein are expression of views and/or opinions and should not be deemed or construed to be neither advice for the purpose of purchase or sale of any security, derivatives or any other security through RSL nor any solicitation or offering of any investment /trading opportunity on behalf of the issuer(s) of the respective security(ies) referred to herein. These information / opinions / views are not meant to serve as a professional investment guide for the readers. No action is solicited based upon the information provided herein. Recipients of this Report should rely on information/data arising out of their own investigations. Readers are advised to seek independent professional advice and arrive at an informed trading/investment decision before executing any trades or making any investments. This Report has been prepared on the basis of publicly available information, internally developed data and other sources believed by RSL to be reliable. RSL or its directors, employees, affiliates or representatives do not assume any responsibility for, or warrant the accuracy, completeness, adequacy and reliability of such information / opinions / views. While due care has been taken to ensure that the disclosures and opinions given are fair and reasonable, none of the directors, employees, affiliates or representatives of RSL shall be liable for any direct, indirect, special, incidental, consequential, punitive or exemplary damages, including lost profits arising in any way whatsoever from the information / opinions / views contained in this Report.

**Risks:** Trading and investment in securities are subject to market risks. There are no assurances or guarantees that the objectives of any of trading / investment in securities will be achieved. The trades/ investments referred to herein may not be suitable to all categories of traders/investors. The names of securities mentioned herein do not in any manner indicate their prospects or returns. The value of securities referred to herein may be adversely affected by the performance or otherwise of the respective issuer companies, changes in the market conditions, micro and macro factors and forces affecting capital markets like interest rate risk, credit risk, liquidity risk and reinvestment risk. Derivative products may also be affected by various risks including but not limited to counter party risk, market risk, valuation risk, liquidity risk and other risks. Besides the price of the underlying asset, volatility, tenor and interest rates may affect the pricing of derivatives.

Disclaimers in respect of jurisdiction: The possession, circulation and/or distribution of this Report may be restricted or regulated in certain jurisdictions by appropriate laws. No action has been or will be taken by RSL in any jurisdiction (other than India), where any action for such purpose(s) is required. Accordingly, this Report shall not be possessed, circulated and/or distributed in any such country or jurisdiction unless such action is in compliance with all applicable laws and regulations of such country or jurisdiction. RSL requires such recipient to inform himself about and to observe any restrictions at his own expense, without any liability to RSL. Any dispute arising out of this Report shall be subject to the exclusive jurisdiction of the Courts in India.

**Disclosure of Interest:** The research analysts who have prepared this Report hereby certify that the views /opinions expressed in this Report are their personal independent views/opinions in respect of the securities and their respective issuers. None of RSL, research analysts, or their relatives had any known direct /indirect material conflict of interest including any long/short position(s) in any specific security on which views/opinions have been made in this Report, during its preparation. RSL's Associates may have other potential/material conflict of interest with respect to any recommendation and related information and opinions at the time of publication of research report. RSL, its Associates, the research analysts, or their relatives might have financial interest in the issuer company(ies) of the said securities. RSL or its Associates may have received a compensation from the said issuer company(ies) in last 12 months for the brokerage services.RSL, its Associates, the research analysts or their relatives have not received any compensation or other benefits directly or indirectly from the said issuer company(ies) or any third party in last 12 months in any respect whatsoever for preparation of this report.

The research analysts has served as an officer, director or employee of the said issuer company(ies)?: No

RSL, its Associates, the research analysts or their relatives holds ownership of 1% or more, in respect of the said issuer company(ies).?: No

**Copyright:** The copyright in this Report belongs exclusively to RSL. This Report shall only be read by those persons to whom it has been delivered. No reprinting, reproduction, copying, distribution of this Report in any manner whatsoever, in whole or in part, is permitted without the prior express written consent of RSL.

RSL's activities were neither suspended nor have defaulted with any stock exchange with whom RSL is registered. Further, there does not exist any material adverse order/judgments/ strictures assessed by any regulatory, government or public authority or agency or any law enforcing agency in last three years. Further, there does not exist any material enquiry of whatsoever nature instituted or pending against RSL as on the date of this Report.

Important These disclaimers, risks and other disclosures must be read in conjunction with the information / opinions / views of which they form part of.

RSL CIN: U65990MH2005PLC154052. SEBI registration no. (Stock Broker: INZ000172433, Depository Participants: CDSL IN-DP-257-2016 IN-DP-NSDL-363-2013, Research Analyst: INH000002384); AMFI ARN No.29889.