Senco Gold

Retail | India

IPO | 01 July 2023

Pan-India Jewellery Retailer

About the Company

Senco Gold Limited is a jewellery retailer with its presence across several states in India. The products are sold under its brand name "Senco Gold & Diamonds". The company is primarily engaged in the business of selling gold and diamond jewellery. In addition, it sells jewellery made of silver, platinum, precious and semi-precious stones, and other metals. The company also offers costume jewellery, gold, and silver coins, and utensils made of silver. As of Mar'23, the company leverages multiple channels which includes 75 company operated showrooms, 61 franchisee showrooms and various online platforms, including its own website. It is the largest organised jewellery retail player in the eastern region of India based on number of stores. Among eastern India based jewellery retailers, it has the widest geographical footprint in noneastern region. The company is coming up with an IPO which comprises of fresh issue of 8.5mn shares and OFS of 4.3mn shares, aggregating to ~Rs4,050mn in the upper price band.

Expansive Set of Jewellery Offerings

The company boasts an expansive catalogue with more than 120,000 designs for gold jewellery and more than 69,000 designs for diamond jewellery. It offers a variety of designs of handcrafted jewellery, most of which are designed and manufactured in-house in collaboration with over 170 skilled local craftsmen in Kolkata and across the country. As on Mar'23, the company has a team of 20 designers. It also manufactures machine-made lightweight jewellery in gold and diamonds in its manufacturing facility based on designs prepared by its inhouse designers, and sources jewellery from third-party vendors.

Brand Reputation & Quality Control

Senco Gold's brand reputation and five-decade long track-record evokes consumers' trust in its products. It ensures quality using the gold testing machines in its showrooms which follow stringent and transparent purity checks. The company aims to achieve the optimal balance between its operated showrooms and expanding its asset-light franchisee model. The company uses a 'hub and spoke' approach to enter new geographies and optimize its inventory management. The company plans to further expand its presence implemented this model of growth in West Bengal, with its beginnings in Calcutta and subsequent forays into the tier-II and tier-III locations.

Financials in Brief

During FY21-23, its revenue/EBITDA/Adj. PAT has grown at a CAGR of 24%/34%/61%. For FY23, its revenue was at Rs40,774mn while EBITDA stood at Rs3,166mn. EBIDTA margin increased from 6.6% in FY21 to 7.8% in FY23. Adj. PAT during FY21, FY22 and FY23 stood at Rs615mn, Rs1,291mn and Rs1,585mn respectively. Return ratios are healthy with average RoE/RoCE of 14.9%/11.9% during FY21-23. Average Net Asset Turnover during FY21-23 was at 14.3x.

Our View

On FY23 financials, the IPO is valued at 15.5x P/E, 10.1x EV/EBITDA and 0.8x EV/Sales, at the upper price band, which seems reasonable for the company. While, the company's financials have improved over the last 2 years, its higher concentration in the Eastern region pauses challenge. As diamond jewellery market is relatively unorganised, expansive product offerings and the plans to venture into other regions in the country to improve its brand recall and customer base would take some more time for the company. On the other hand, market growth provides an opportunity for expansion going ahead. Current valuation leaves limited upside. We believe it is more or less fairly valued.

IPO Details	
Price Band (Rs)	301-317
Face Value (Rs)	10
Issue Open/Closing Date	4-Jul-23/6-Jul-23
Fresh Issues (mn)	8.5
OFS (mn)	4.3
Total Issue (mn)	12.8
Minimum Bid Qty. (Nos)	47
Issue Size (Rs bn)*	4.05
QIB / HNI / Retail	50%/15%/35%
Implied Market Cap (Rs bn)*	24.6
*At higher band	

Object of the Issue

- Funding capex.
- General corporate purposes

Key Risk

- Significant competition in the Indian jewellery market
- Requires significant amounts of working capital for continued growth
- Failure to get certain approvals, permits and licenses in the ordinary course of business.
- Have been subject to a 'search and seizure' operation by the income-tax department in the past
- Dependent on the ability to attract and retain skilled karigars, designers and sales personnel
- Factors affecting the procurement of gold or sales of gold jewellery.
- Have not registered certain trademarks used by for business.
- Fall in brand's reputation or that brand ambassadors.
- Majority of the sale of products are dependent on winning bids.
- ▶ failure to effectively implement production schedules

Shareholding (%)	Pre-Issue	Post-Issue	
Promoters	76.9	68.5	
Others	23.1	31.5	

Key Financials

(Rs mn)	FY21	FY22	FY23
Revenue	26,604	35,346	40,774
EBITDA	1,753	2,772	3,166
EBITDA Margin (%)	6.6	7.8	7.8
PAT	615	1,291	1,585
PAT Margin (%)	2.3	3.7	3.9
EPS (Rs)	7.9	16.6	20.4
P/E (x)	40.0	19.1	15.5
EV/EBITDA (x)	16.3	11.0	10.1
EV/Sales (x)	1.1	0.9	0.8
Net Worth	6,026	7,260	9,455
RoE (%)	10.2	17.8	16.8
Gross Debt	5,324	8,630	11,772
Net Block	2,118	2,232	2,797
Net Asset Turnover (x)	12.6	15.8	14.6

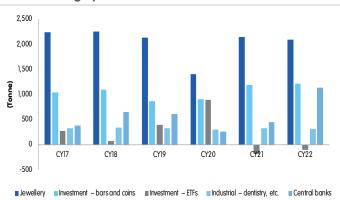
Source: RHP

Research Analyst: Vikas Jain

Contact : (022) 41681371 / 9324611393 Email : vikas.i.jain@relianceada.com

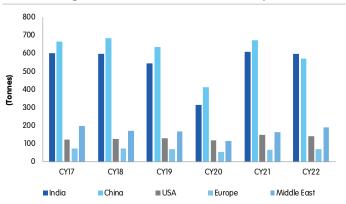
Industry Data

Exhibit 1: Category-Wise Gold Demand



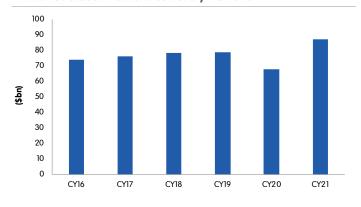
Source: RHP,WGC Gold Demand Trends Full Year 2022

Exhibit 3: Region-Wise Volume Trends in Jewellery Demand



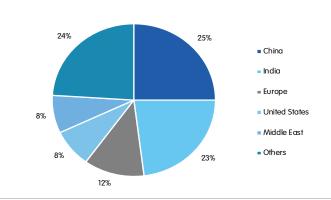
Source: RHP, WGC Gold Demand Trends Full Year 2022

Exhibit 5: Global Diamond Jewellery Demand



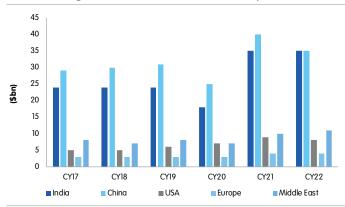
Source: RHP, De Beers Diamond Insight report

Exhibit 2: Region-Wise Volume Share of Gold Consumption 2022 (%)



Source: RHP, WGC Gold Demand Trends Full Year 2022

Exhibit 4: Region-Wise Value Trends in Jewellery Demand



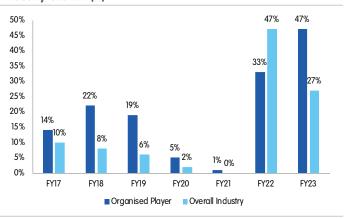
Source: RHP, WGC Gold Demand Trends Full Year 2022

Exhibit 6: Domestic Gems and Jewellery Market Split (%)



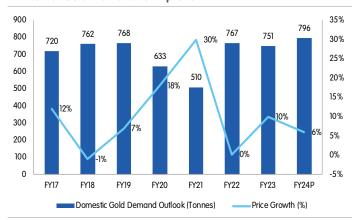
Source: RHP, WGC, Industry, CRISIL MI&A Research

Exhibit 7: Organised Vs Overall Domestic Gems & Jewellery Industry Growth (%)



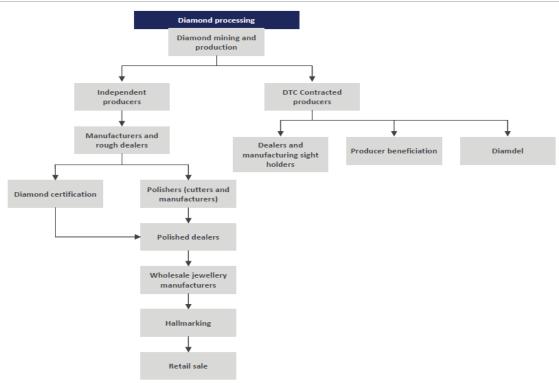
Source: RHP, WGC, Industry, CRISIL MI&A Research

Exhibit 8: Gold Demand to Improve in FY24



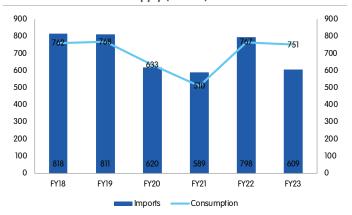
Source: RHP, WGC, CRISIL MI&A Research

Exhibit 9: Diamond processing



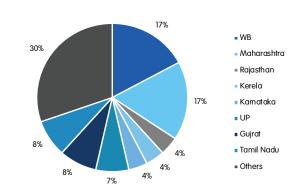
Source: RHP, CRISIL MI&A Research

Exhibit 10: India's Gold Supply (Tonnes)



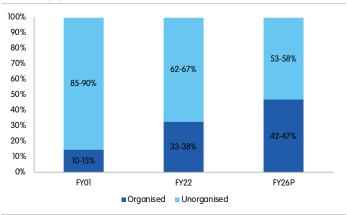
Source: RHP, WGC, MCX, Ministry of Commerce & Industry, CRISIL MI&A Research

Exhibit 12: BIS-Registered Hallmarked Gold Jewellery Retailers Region-Wise Share (%)



Source: RHP, BIS, CRISIL MI&A Research

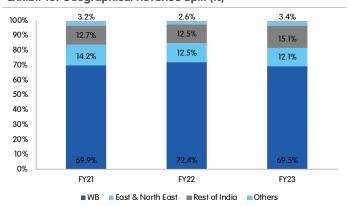
Exhibit 11: Organised Vs Unorganised Share Retail Jewellery Market (%)



Source: Industry, CRISIL MI&A Research

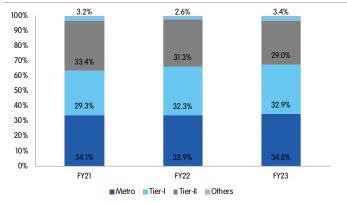
Company Data

Exhibit 13: Geographical Revenue Split (%)



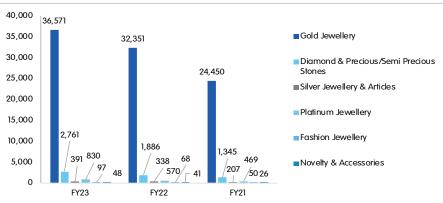
Source: RHP

Exhibit 14: Revenue Split by Region (%)



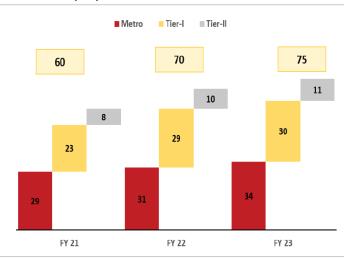
Source: RHP

Exhibit 15: Revenue by Product Type (Rs mn)



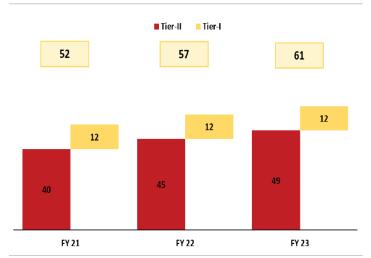
Source: RHP

Exhibit 16: Company Owned Showrooms



Source: RHP

Exhibit 17: Franchisee Showrooms



Source: RHP



Disclaimer:

Reliance Securities Limited (RSL), the broking arm of Reliance Capital is one of the India's leading retail broking houses. Reliance Capital is amongst India's leading and most valuable financial services companies in the private sector. Reliance Capital has interests in asset management and mutual funds, life and general insurance, commercial finance, equities and commodities broking, wealth management services, distribution of financial products, private equity, asset reconstruction, proprietary investments and other activities in financial services. The list of associates of RSL is available on the website www.reliancecapital.co.in. RSL is registered as a Research Analyst under SEBI (Research Analyst) Regulations, 2014

General Disclaimers: This Research Report (hereinafter called 'Report') is prepared and distributed by RSL for information purposes only. The recommendations, if any, made herein are expression of views and/or opinions and should not be deemed or construed to be neither advice for the purpose of purchase or sale of any security, derivatives or any other security through RSL nor any solicitation or offering of any investment /trading opportunity on behalf of the issuer(s) of the respective security(ies) referred to herein. These information / opinions / views are not meant to serve as a professional investment guide for the readers. No action is solicited based upon the information provided herein. Recipients of this Report should rely on information/data arising out of their own investigations. Readers are advised to seek independent professional advice and arrive at an informed trading/investment decision before executing any trades or making any investments. This Report has been prepared on the basis of publicly available information, internally developed data and other sources believed by RSL to be reliable. RSL or its directors, employees, affiliates or representatives do not assume any responsibility for, or warrant the accuracy, completeness, adequacy and reliability of such information / opinions / views. While due care has been taken to ensure that the disclosures and opinions given are fair and reasonable, none of the directors, employees, affiliates or representatives of RSL shall be liable for any direct, indirect, special, incidental, consequential, punitive or exemplary damages, including lost profits arising in any way whatsoever from the information / opinions / views contained in this Report.

Risks: Trading and investment in securities are subject to market risks. There are no assurances or guarantees that the objectives of any of trading / investment in securities will be achieved. The trades/ investments referred to herein may not be suitable to all categories of traders/investors. The names of securities mentioned herein do not in any manner indicate their prospects or returns. The value of securities referred to herein may be adversely affected by the performance or otherwise of the respective issuer companies, changes in the market conditions, micro and macro factors and forces affecting capital markets like interest rate risk, credit risk, liquidity risk and reinvestment risk. Derivative products may also be affected by various risks including but not limited to counter party risk, market risk, valuation risk, liquidity risk and other risks. Besides the price of the underlying asset, volatility, tenor and interest rates may affect the pricing of derivatives.

Disclaimers in respect of jurisdiction: The possession, circulation and/or distribution of this Report may be restricted or regulated in certain jurisdictions by appropriate laws. No action has been or will be taken by RSL in any jurisdiction (other than India), where any action for such purpose(s) is required. Accordingly, this Report shall not be possessed, circulated and/or distributed in any such country or jurisdiction unless such action is in compliance with all applicable laws and regulations of such country or jurisdiction. RSL requires such recipient to inform himself about and to observe any restrictions at his own expense, without any liability to RSL. Any dispute arising out of this Report shall be subject to the exclusive jurisdiction of the Courts in India.

Disclosure of Interest: The research analysts who have prepared this Report hereby certify that the views /opinions expressed in this Report are their personal independent views/opinions in respect of the securities and their respective issuers. None of RSL, research analysts, or their relatives had any known direct /indirect material conflict of interest including any long/short position(s) in any specific security on which views/opinions have been made in this Report, during its preparation. RSL's Associates may have other potential/material conflict of interest with respect to any recommendation and related information and opinions at the time of publication of research report. RSL, its Associates, the research analysts, or their relatives might have financial interest in the issuer company(ies) of the said securities. RSL or its Associates may have received a compensation from the said issuer company(ies) in last 12 months for the brokerage services.RSL, its Associates, the research analysts or their relatives have not received any compensation or other benefits directly or indirectly from the said issuer company(ies) or any third party in last 12 months in any respect whatsoever for preparation of this report.

The research analysts has served as an officer, director or employee of the said issuer company(ies)?: No

RSL, its Associates, the research analysts or their relatives holds ownership of 1% or more, in respect of the said issuer company(ies).?: No

Copyright: The copyright in this Report belongs exclusively to RSL. This Report shall only be read by those persons to whom it has been delivered. No reprinting, reproduction, copying, distribution of this Report in any manner whatsoever, in whole or in part, is permitted without the prior express written consent of RSL.

RSL's activities were neither suspended nor have defaulted with any stock exchange with whom RSL is registered. Further, there does not exist any material adverse order/judgments/ strictures assessed by any regulatory, government or public authority or agency or any law enforcing agency in last three years. Further, there does not exist any material enquiry of whatsoever nature instituted or pending against RSL as on the date of this Report.

Important These disclaimers, risks and other disclosures must be read in conjunction with the information / opinions / views of which they form part of.

RSL CIN: U65990MH2005PLC154052. SEBI registration no. (Stock Broker: INZ000172433, Depository Participants: CDSL IN-DP-257-2016 IN-DP-NSDL-363-2013, Research Analyst: INH000002384); AMFI ARN No.29889.