# BROKING | INVESTMENT BANKING | RESEARCH | DISTRIBUTION | DEPOSITORY | PMS

#### **Nuvoco Vistas Corporation Limited**

IPO Report

08th Aug 21

## **Snapshot**

Nuvoco Vistas Corporation is the fifth largest cement company in India and the largest cement company in East India in terms of capacity. As of December 31, 2020, company's cement production capacity constituted approximately 4.2% of total cement capacity in India, 17% of total cement capacity in East India and 5% of total cement capacity in North India, and company is one of the leading ready-mix concrete manufacturers in India

#### **VALUATION**

Company is bringing the issue at price band of Rs 560-570 per share at post issue EV/EBIDTA multiple of 16 on FY21 EBIDTA basis.

Company being largest cement manufacturing company in East India in terms of total capacity with market-leading brands that & experienced individual promoter and professional management team has strong future potential.

Hence we recommend "Subscribe" on issue for long term purpose.

Price Band (Rs./Share)	560-570		
Opening date of the issue	09 <sup>th</sup> August 2021		
Closing Date of the issue	11 <sup>th</sup> August 2021		
No of shares pre issue	330840364 Eq Shares		
Issue size (Rs)	50000 Million		
Offer For Sale (Rs)	35000 Million		
Fresh Issue (Rs)	15000 Million		
Face Value (Rs/ share)	10		
Bid Lot	26		
BIDDING DETAILS			
QIBs (Including Anchor)	50% of the offer		
Non-Institutional	15% of the offer		
Retail	35 % of the offer		
Lead managers	Axis Capital Ltd, ICICI Securities ,HSBC Securities, JP Morgan India, SBI Capital Markets Ltd		
Registrar to the issue	Link Intime India Pvt. Ltd.		

## WHAT WE LIKE

### Largest cement manufacturing company in East India in terms of total capacity

Company is the largest cement manufacturer in East India and the fifth largest cement manufacturer in India in terms of capacity .Company have a capacity share of approximately 17% in terms of consolidated capacity in East India . Company also have a capacity share of approximately 4.7% in terms of consolidated capacity in North India . With a consolidated capacity of 22.32 MMTPA, company own 4.2% of the industry's installed capacity in India as of December 2020 . The location of company's plants allows it to maintain its leadership position in East India while growing its business in North India. East India is the fastest growing cement markets in India.

#### Extensive sales, marketing and distribution network with diversified product portfolio

Company have strong sales, marketing and distribution capabilities in East and North India, and strategic access to some key markets in Central India. This distribution network allows company to effectively target and drive sales within the Trade Segment. As at March 31, 2021, company have 244 CFAs (162 in East India and 82 in North India) and 16,076 dealers in India (10,091 in East India and 5,985 in North India). Company's extensive network of warehouses, logistics partners and dealers in East and North India gives it a competitive advantage in its operating regions. Company is increasing this network as it ramp up volumes and market penetration.

### **Experienced Individual Promoter and professional management team**

Company have seen strong growth under the vision, leadership and guidance of the Individual Promoter, Dr. Karsanbhai K. Patel, who is a successful entrepreneur committed to becoming a key player in the high-growth building materials industry. The Individual Promoter is associated with the "Nirma Group", a diversified conglomerate that manufactures products ranging from chemicals to detergents, soaps, healthcare and real estate. The Individual Promoter has played a key role in developing its business and company have benefited from his industry expertise, vision and leadership.



#### **COMPANY BACKGROUND**

Nuvoco Vistas Corporation is promoted by Dr. Karsanbhai K. Patel, who is a successful entrepreneur and is associated with the Nirma Group. The Nirma Group is a diversified conglomerate that manufactures products ranging from chemicals to detergents, soaps, healthcare products and real estate development. The Nirma Group forayed into the cement business in 2014 through a greenfield cement plant in Nimbol. Thereafter, as a part of the Nirma Group company have grown the cement businesses, through acquisitions such as the acquisition of the Indian cement business of LafargeHolcim in 2016 and in 2020 by acquiring NU Vista. Earlier, in February 2020, company completed the merger of the cement undertaking of Nirma Limited located at Nimbol, Rajasthan with company. As of March 31, 2021, company have 11 Cement Plants (eight in East India and three in North India).

Company's Cement Plants are in the states of West Bengal, Bihar, Odisha, Chhattisgarh and Jharkhand in East India and Rajasthan and Haryana in North India, while company's RMX Plants are located across India. As of March 31, 2021, company's Cement Plants have an installed capacity of 22.32 MMTPA.

Three of company's plants in East India are integrated units and five plants are grinding units. Two of company's plants in North India are integrated units and the third is a blending unit. Company have waste heat recovery systems at all its integrated plants with a total capacity of 44.7 MW, solar power plants with a total capacity of 1.5 MW and captive power plants with generation capacity of 105 MW.

Company started operations in India in 1999 and, since then, have emerged as one of the major players in the building materials industry in India. Company's diversified business portfolio includes:

Cement: Company's cement portfolio includes different types of cement like Ordinary Portland Cement (OPC), Portland Slag Cement (PSC), Portland Pozzolana Cement (PPC) and Portland Composite Cement (PCC). As part of company's cement portfolio company have brands like "Concreto", "Duraguard", "Premium Slag Cement", "Nirmax", "Double Bull", "Infracem" and "Procem". Company's key brands include "Concreto", "Concreto Green", "Duraguard", "Duraguard MF Microfiber", "Duraguard Waterseal", "Duraguard Silver", "Duraguard Xtra", "Premium Slag Cement", "Nirmax Cement", "Infracem Cement", "Double Bull Cement", "Procem Cement", "Double Bull Master PPC" and "Double Bull Subh PSC".

**RMX:** Company's brands in the RMX concrete portfolio includes the "Concreto", "Instamix", "Artiste" and "X-Con" range of products. This portfolio includes products such as self-compacting concrete, decorative concrete, readyto- use concrete, crack-resistant concrete, concrete with steel fibers, and lean concrete, as well as concrete with varied characteristics for specialty uses.

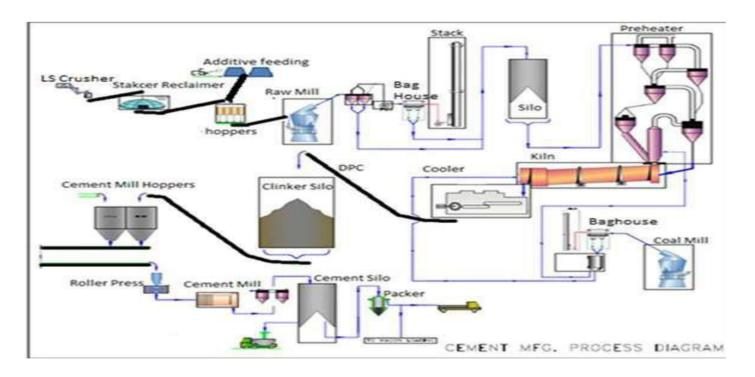
**MBM:** Company's modern building material products are a key differentiator. Company's suite of products under this category includes a range of construction chemicals, adhesives, wall putty, dry plaster, cover blocks and dry concrete. Company's modern building material products are marketed and sold under the "Zero M" and "Instamix" brands.

Source:RHP

#### **INVESTMENT RATIONALE** Company is the fastest growing cement company in terms of capacity Strong Growth addition on percentage terms with installed capacity doubling over the last five years post the acquisition of NU Vista .Company was one of the players to increase market share in the last two years. For Fiscals 2021, 2020 and 2019, the total capacity utilisation of company's plants in North India, calculated on the basis of total production capacity, was 72.67%, 83.79% and 85.59% respectively. During the same periods, the total capacity utilisation of company's plants in East India, calculated based on total production capacity, was 79.16%, 93.39% and 97.12% respectively. For Fiscals 2021, 2020 and 2019, the total capacity utilisation of all company's plants across India, calculated based on total production capacity, was 77.57%, 90.05% and 92.99% respectively. During the same periods, company's total cement toclinker ratio across all units was 1.73, 1.73 and 1.72 respectively. Extensive sales, marketing and distribution network Company have strong sales, marketing and distribution capabilities in with diversified product portfolio East and North India, and strategic access to some key markets in Central India. This distribution network allows company to effectively target and drive sales within the Trade Segment. As at March 31, 2021, company have 244 CFAs (162 in East India and 82 in North India) and 16,076 dealers in India (10,091 in East India and 5,985 in North India). Company's extensive network of warehouses, logistics partners and dealers in East and North India gives company a competitive advantage in its operating regions. Company is increasing this network as company ramp up volumes and market penetration. Company's manufacturing unit locations and distribution network enable it to service its markets efficiently, increase its market share across East, Central and North India, and enhance its brand presence. Company have grown its business, geographical presence, Growth through expanding operations and through manufacturing capacity and brand portfolio over time through strategic acquisitions acquisitions. Through the merger of the Nimbol Cement Plant and the acquisition of NU Vista, company have further enhanced its business operations, growth and prospects. Company's acquisition of NU Vista and merger of Nimbol Cement Plant increased its cement manufacturing capacity from 11.74 MMTPA to 22.32 MMTPA as on March 31, 2021. In addition, company's acquisitions have also allowed to expand its distribution network. The capacity addition and extension of distribution reach has resulted in higher capacity utilisation at company's plants, higher EBITDA/tonne of cement and increased

overall revenues and profitability.

## **MANUFACTURING PROCESS**



Source: RHP

## **OBJECTS OF ISSUE**

Company proposes to utilise the Net Proceeds towards funding of the following objects:

- 1. repayment/prepayment/redemption, in full or part, of certain borrowings availed of by company; and
- 2. General corporate purposes.

## **RISKS**

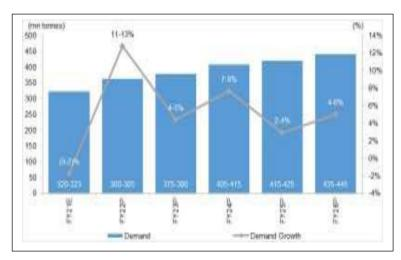
Company's business is dependent upon its ability to mine/ procure sufficient limestone for operations, and any inability to do so on reasonable terms, or at all, could have an adverse impact on company's business, financial condition and results of operations. Like, the Indian Bureau of Mines has revoked the approval of mining plans for two mines (ML-2 and ML-3, in relation to which company have received letters of intent), which company have challenged. Disputes of this nature in the future could adversely impact company's ability to mine sufficient limestone.

Source:RHP

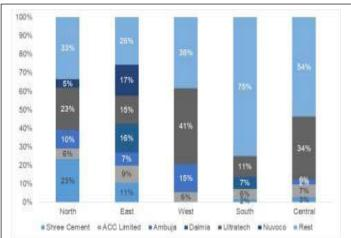
#### BROKING | INVESTMENT BANKING | RESEARCH | DISTRIBUTION | DEPOSITORY | PMS

## **INDUSTRY OVERVIEW**

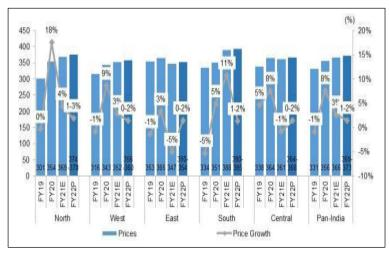
#### **Cement Demand Forecast**



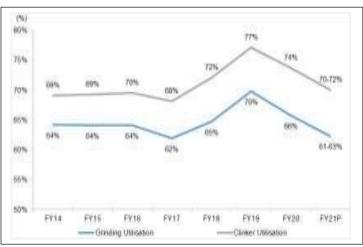
#### Regional capacity breakup of large players



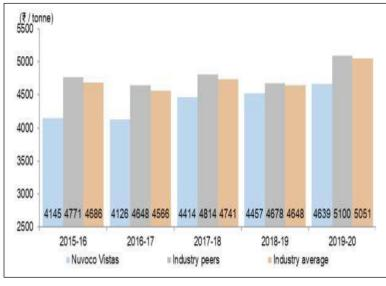
Region-wise outlook on prices



Trend in industry capacity utilisations for cement and clinker

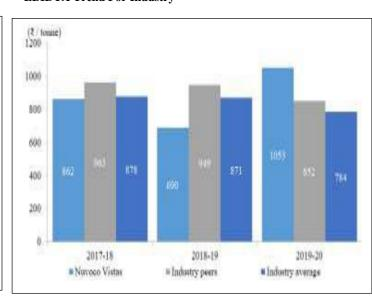


Realization trend for the industry



Source: RHP

**EBIDTA Trend For Industry** 





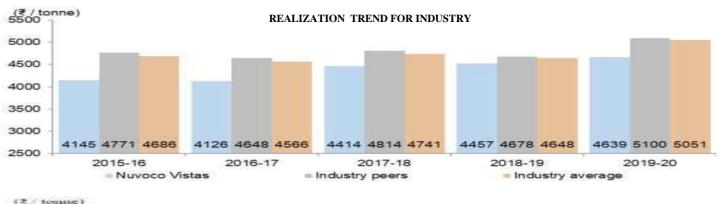
# BROKING | INVESTMENT BANKING | RESEARCH | DISTRIBUTION | DEPOSITORY | PMS

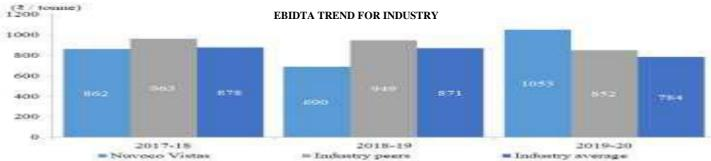
## (Rs in Mn)

Financials	FY21	FY20	FY19
Total Revenue (A)	74888.40	67932.39	70521.34
Total Expenditure (B)	60283.39	54960.95	61344.53
EBIDTA	14605.01	12971.44	9176.81
EBIDTA Margin	19.50	19.09	13.01
Other Income	338.53	367.05	537.54
Depreciation	7937.87	5278.77	4979.00
EBIT	7005.67	8059.72	4735.35
Interest	6640.29	4192.21	4569.34
PBT	365.38	3867.51	166.01
Tax	624.57	1374.96	430.89
PAT	-259.19	2492.55	-264.88
NPM	-0.35	3.67	-0.38
ROE %	-0.35	4.72	-0.53
EPS	-0.82	10.28	-1.32
Eq Cap	3,150.89	2,423.62	2,000.00
Net Worth	73,237.21	52,792.56	49,882.66

## **PEERS ANALYSIS**

### Following is peer group analysis:





Source: RHP



#### BROKING | INVESTMENT BANKING | RESEARCH | DISTRIBUTION | DEPOSITORY | PMS

#### **DISCLAIMER**

HEM Securities Limited ("Research Entity or HSL") is regulated by the Securities and Exchange Board of India ("SEBI") and is licensed to carry on the business of broking, depository services, merchant banking services, Portfolio Management Services and other related activities. Broking services offered by HEM Securities Limited are under SEBI Registration No.: INZ000168034.

This Report has been prepared by HEM Securities Limited in the capacity of a Research Analyst having SEBI Registration No. INH100002250 and distributed as per SEBI (Research Analysts) Regulations 2014. This report does not constitute an offer or solicitation for the purchase or sale of any financial instrument or as an official confirmation of any transaction. The information contained herein is from publicly available data or other sources believed to be reliable. This report is provided for assistance only and is not intended to be and must not alone be taken as the basis for an investment decision. The user assumes the entire risk of any use made of this information. Each recipient of this report should make such investigation as it deems necessary to arrive at an independent evaluation of an investment in the securities of companies referred to in this document (including the merits and risks involved), and should consult his own advisors to determine the merits and risks of such investment. This should not be construed as invitation or solicitation to do business with HSL. The investment discussed or views expressed may not be suitable for all investors.

This information is strictly confidential and is being furnished to you solely for your information. This information should not be reproduced or redistributed or passed on directly or indirectly in any form to any other person or published, copied, in whole or in part, for any purpose. This report is not directed or intended for distribution to, or use by, any person or entity who is a citizen or resident of or located in any locality, state, country or other jurisdiction, where such distribution, publication, availability or use would be contrary to law, regulation or which would subject HSL and associates / group companies to any registration or licensing requirements within such jurisdiction. The distribution of this report in certain jurisdictions may be restricted by law, and persons in whose possession this report comes, should observe, any such restrictions. The information given in this report is as of the date of this report and there can be no assurance that future results or events will be consistent with this information. This information is subject to change without any prior notice. HSL reserves the right to make modifications and alterations to this statement as may be required from time to time. HSL or any of its associates / group companies shall not be in any way responsible for any loss or damage that may arise to any person from any inadvertent error in the information contained in this report. HSL is committed to providing independent and transparent recommendation to its clients. Neither HSL nor any of its associates, group companies, directors, employees, agents or representatives shall be liable for any damages whether direct, indirect, special or consequential including loss of revenue or lost profits that may arise from or in connection with the use of the information. Our proprietary trading and investment businesses may make investment decisions that are inconsistent with the recommendations expressed herein. Past performance is not necessarily a guide to future performance. The disclosures of interest statements incorporated in this report are provided solely to enhance the transparency and should not be treated as endorsement of the views expressed in the report.

We offer our research services to clients as well as our prospects. Though this report is disseminated to all the customers simultaneously, not all customers may receive this report at the same time. We will not treat recipients as customers by virtue of their receiving this report.

HSL and its associates, officer, directors, and employees, research analyst (including relatives) worldwide may: (a) from time to time, have long or short positions in, and buy or sell the securities thereof, of company(ies), mentioned herein or (b) be engaged in any other transaction involving such securities and earn brokerage or other compensation or act as a market maker in the financial instruments of the subject company/company(ies) discussed herein or act as advisor or lender/borrower to such company(ies) or have other potential/material conflict of interest with respect to any recommendation and related information and opinions at the time of publication of research report or at the time of public appearance.

Investments in securities market are subject to market risks, read all the related documents carefully before investing.