ISSUE SUMMARY	

Issue Opens	21-Nov-23
Issue Closes	23-Nov-23
Offer Price (₹ per share)	30-32
Bid Lot	460 shares
Face Value (₹)	10.0
Pre Issue Shares o/s (mn)	2284.6
Offer for Sale (No of sh. mn)	268.8
Fresh Issue (No of sh. mn)	403.1
Post Issue shares o/s (mn)	2687.7
^Issue Size (₹ bn)	21.5
QIB	=>50%
Non-institutional	<15%
Retail	<35%
^ Issue Size (@ ₹32)	

POST ISSUE DETAILS	
M.Cap @ ₹32/sh. (₹ bn)	86.1
Shareholding pattern	
Promoters	75.0%
Non-Promoters	25.0%

Indian Renewable Energy Development Agency

Subscribe

Price Band: ₹ 30-32

India's largest pure-play green financing NBFC: IREDA is a wholly owned GoI enterprise with over 36 years of experience in extending green financial assistance. It offers comprehensive suite of financial products for Renewable Energy projects (RE; sectors like Solar, Hydro, Wind, Ethanol, etc), & emerging technologies (EV, Green Hydrogen, Fuel Cells, etc). As of 2QFY24, its O/s loan portfolio stands at ₹ 475bn.

High Asset Quality: IREDA's portfolio reflects high asset quality as 78% of loans in RE projects have already been commissioned, and have therefore started generating operating income. Further ~93% of the loans are secured, while 77% of loans are provided to private sector.

Access to cost-effective long-term sources: IREDA enjoys highest credit rating of AAA/Stable from various rating agency, enabling access to low cost of borrowing. As of 2QFY24, company's cost of fund stood at 3.8% (vs 7.2%/7.4% for REC/PFC).

Maintain leadership in RE sectors: India has set an aggressive target of 500 GW non-fossil fuel based capacity installation by 2030 and net-zero emissions by 2070. Over ₹ 46,000bn investment is expected across RE sectors till 2030 and IREDA is well positioned to tap this opportunity with 31% market share. It has signed various MoUs with Bol, BoB, UBI and India Infrastructure Finance for co-lending/co-origination of RE projects.

Financials: IREDA has seen fastest growth in gross loan portfolio with 30% CAGR over FY21-23 vs peers. Its PAT grew by 58% CAGR during same period. Its capital profile (CRAR at 20.9% as on 2QFY24) is well within RBI's guideline. Its return ratios are healthy with RoE/RoA at 15%/2% for FY23.

Issue Size: ₹21.5bn IPO consists of fresh issue of 403.1mn shares and OFS of 268.8mn shares by Government. The proceeds from the fresh issue will be used to augment capital base for future requirement. The market cap post listing would stand at ₹86bn.

View: IREDA operates in niche segment of RE which is poised to grow at rapid pace with government's increased focus. Further, elevation of IREDA to the 'Schedule A' category opens the door for "Navratna" status, which would strengthen the balance sheet further. This along with lowest cost of funding and stringent corporate governance provides IREDA a competitive edge. The stock is attractively priced at 1.0x 1HFY24 P/BV (on an annualized & diluted basis). Hence, we recommend **Subscribe**.

Exhibit 1: Financials & Valuations (₹ mn)

Exhibit 1. Financials & Valuations (< min)				
Y/E March	FY21	FY22	FY23	1HFY24
NII	9,941	11,260	12,854	7,288
Growth (%)	NA	13.3	14.2	20.3
Net Profit	3,464	6,335	8,646	5,793
Growth (%)	NA	82.9	36.5	35.2
ROE	12.6%	15.3%	15.4%	9.3%#
ROA	1.2%	1.9%	2.0%	1.1%#
P-BV (x)*	2.9	1.6	1.4	1.0

*Calculated on annualized/diluted basis at upper price band of ₹32; Source: RHP, MOFSL #Not Annualized

Peer Comparison

Exhibit 2: Key Matrix as on Mar'23 (₹ Cr)

Company	NII	ΡΑΤ	NIM (%)	Gross Loan Portfolio Growth (%)	Credit Cost (%)	Avg Cost of Borrowing (%)
PFC	14,362	11,605	3.4	13.1	2.8	7.1
REC	14,622	11,055	3.4	12.9	3.4	7.0
IREDA	1,285	865	3.3	38.7	1.8	6.2
Company	M.Cap (₹ bn)	GNPA (%)	NNPA(%)	ROA (%)	ROE (%)	P/BV
PFC	1,070	3.7	1.1	2.5	20.4	1.3
REC	913	3.4	1.0	2.6	20.4	1.6
IREDA	86	3.2	1.7	2.0	15.4	1.4

Source: Company RHP, MOFSL

*Price Data as on 20th Nov, 2023

^Calculated on fully diluted & annualized basis at upper price band of ₹32

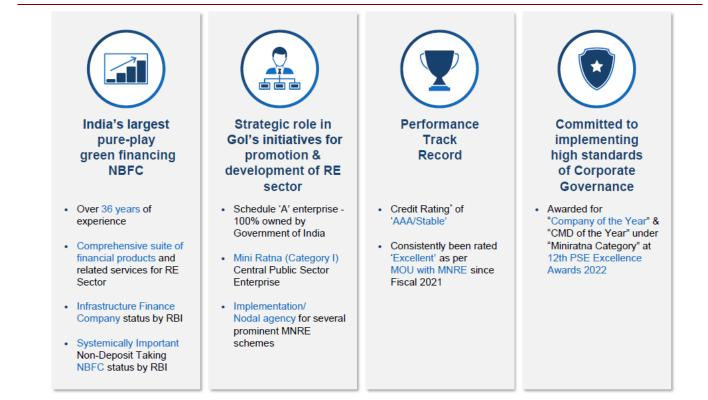
Source: Company RHP, Bloomberg, MOFSL

Risk and concerns

- Financial performance could suffer if the company is unable to effectively manage the quality of growing asset portfolio and control the level of NPAs.
- Volatility in interest rates could adversely affect the business, hedging instruments, net interest income and net interest margin.
- IREDA's business is subject to periodic inspections by the RBI, and any noncompliance or significant lapses with observations made by the RBI could expose to penalties and restrictions.

About the Company

Exhibit 3: IREDA at Glance




Source: RHP, MOFSL

Exhibit 4: IREDA presence across renewable energy sectors

Traditional RE technologies	 Products offered from conceptualization to commissioning =
Solar Wind	Project Term Loans
Hydro Energy Efficiency & Conservation	Refinancing of loans
Transmission Ethanol	Guarantee assistance scheme to RE suppliers, developers, manufacturers & EPC contractors for bid security
Biomass & Waste-to- Cogeneration Waste-to- energy	Line of credit to NBFCs for on-lending
Emerging technologies	Loans against securitization of future cashflows
Battery Storage System Pumped Storage Hydro	Top-up loans
Electric Vehicle & Charging Infra	Loan syndication
Green hydrogen RE Component Manufacturing	Letter of comfort/Letter of undertaking
	Payment on order instruments

Source: RHP, MOFSL

Exhibit 5: Diversified asset book as 2QFY24....



Source: RHP, MOFSL

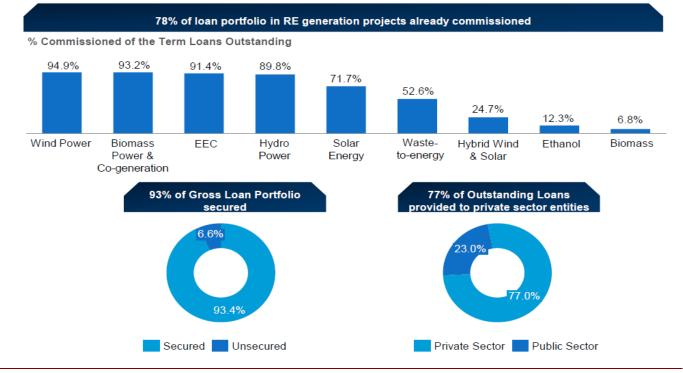


Exhibit 6:with high Quality Asset

Source: RHP, MOFSL

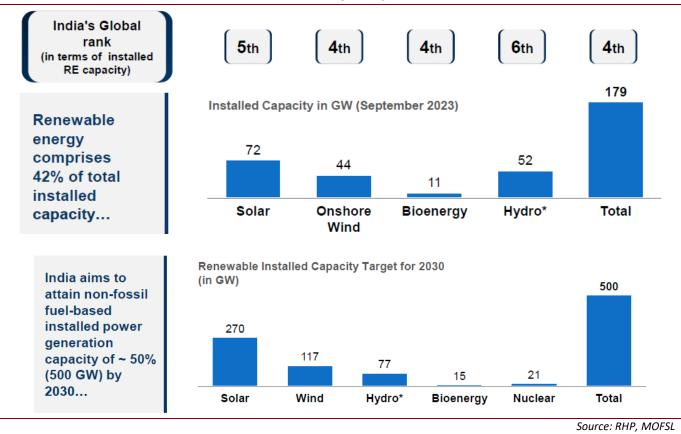
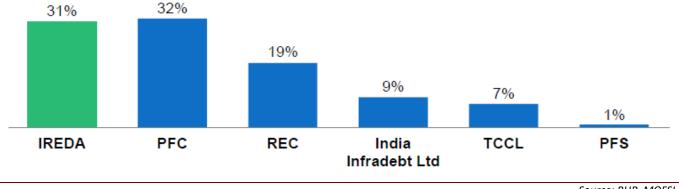


Exhibit 7: India RE market is one of the most attractive globally

Exhibit 8: IREDA well positioned in terms of Market Share

Share in Credit towards RE sector based on loan book as on 31st Mar 2023



Source: RHP, MOFSL

IREDA

Financials

Exhibit 9: Consistent growth in Gross Loan Portfolio

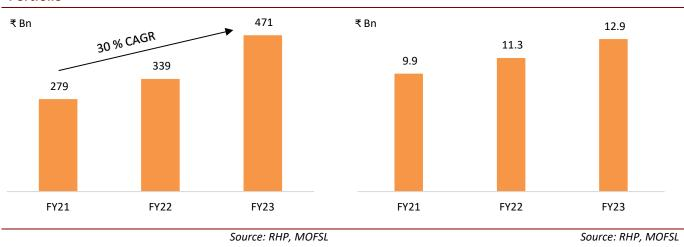


Exhibit 12: PAT grew at 58% CAGR over FY21-23

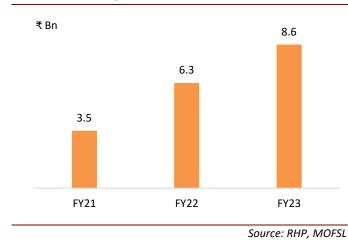


Exhibit 13: Improving Cost/income ratio (%)

Exhibit 10: NII grew at 14% CAGR over FY21-23

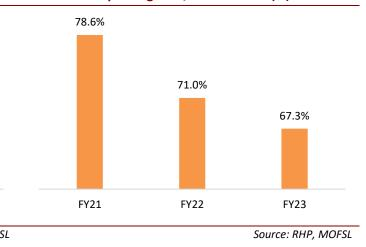
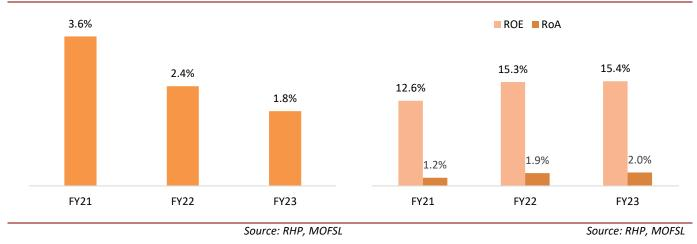


Exhibit 14: Declining Credit Cost

Exhibit 15: Improving return ratios



Financials

Chate . .

Consolidated – Income Statement				(₹ Mn)
Y/E March	FY21	FY22	FY23	1HFY24
Interest Income	25,643	27,132	33,738	22,857
Interest Expense	15,703	15,873	20,884	15,569
Net Interest Income	9,941	11,260	12,854	7,288
Change (%)	NA	13.3	14.2	20.3
Non Interest Income	934	1,609	1,092	348
Net Income	10,875	12,869	13,946	7,636
Change (%)	NA	18.3	8.4	20.1
Operating Expenses	1,763	2,732	1,888	585
Pre Provision Profits	9,112	10,137	12,058	7,051
Change (%)	NA	11.3	18.9	17.2
Provisions (excl tax)	3,416	1,799	666	-1,144
РВТ	5,695.2	8,338	11,392	8,194
Тах	2,231.1	2,003	2,746	2,401
Tax Rate (%)	39%	24%	24%	29%
PAT	3,464.1	6,335	8,646	5,793
Change (%)	NA	82.9	36.5	35.2
Adj. PAT	3,464	6,335	8,646	5,793
Change (%)	NA	82.9	36.5	35.2

Source: Company RHP, MOFSL

Consolidated – Balance Sheet

Consolidated – Balance Sheet				(₹ Mn)
Y/E March	FY21	FY22	FY23	1HFY24
Equity Share Capital	7,846	22,846	22,846	22,846
Reserves & Surplus	22,110	29,835	36,506	42,960
Net Worth	29,956	52,681	59,352	65,806
Borrowings	2,40,918	2,77,956	4,03,167	4,00,236
Other Liabilities & Prov.	32,060	36,446	41,951	46,523
Total Liabilities	3,02,934	3,67,084	5,04,470	5,12,565
Current Assets	10,322	9,614	15,655	19,497
Investments	0	993	993	993
Change (%)	NA	NA	0.0	0.0
Advances	2,69,056	3,31,744	4,62,269	4,67,129
Change (%)	NA	23.3	39.3	41.8
Fixed Assets	2,662	3,793	3,729	3,651
Other Assets	20,894	20,940	21,824	21,295
Total Assets	3,02,934	3,67,084	5,04,470	5,12,565

Source: Company RHP, MOFSL

Y/E March	FY21	FY22	FY23	1HFY24
Asset Quality				
Gross Loan Portfolio (₹mn)	2,78,539	3,39,306	4,70,755	4,75,145
Change (%)	NA	21.8	38.7	40.6
Disbursements (₹mn)	88,284	1,60,708	2,16,392	62,733
Change (%)	NA	82.0	34.6	56.6
GNPA (₹ m)	24,416	17,683	15,134	14,861
NNPA (₹ m)	15,102	10,354	7,680	7,711
GNPA Ratio	8.8%	5.2%	3.2%	3.1%
NNPA Ratio	5.6%	3.1%	1.7%	1.7%
PCR (Incl Tech. Write off)	38.1%	41.5%	49.3%	48.1%
Spreads Analysis (%)				
Avg. Yield-Earning Assets				
Avg. Yield on Loans	10.4%	9.1%	8.4%	4.9%
Avg. Cost of Funds	7.2%	6.3%	6.2%	3.8%
Spreads	3.3%	2.8%	2.2%	1.19
Net Interest Margin	3.9%	3.8%	3.3%	1.7%
Profitability Ratios (%)				
RoE	12.6%	15.3%	15.4%	9.3%‡
RoA	1.2%	1.9%	2.0%	1.1%
Efficiency Ratios (%)				
Cost to Income	78.6%	71.0%	67.3%	64.7%
NP per Empl. (₹ Mn)	22.1	40.6	54.0	33.3
Asset Liability Profile (%)				
Total Capital Ratio (CRAR)	17.1%	21.2%	18.8%	20.9%
Tier 1 Capital Ratio	12.9%	17.6%	15.7%	18.1%
Valuation				
Book Value (₹)	11.1	19.6	22.1	31.4
Change (%)	NA	75.9	12.7	
Price-BV (x)	2.9	1.6	1.4	1.(
Adjusted BV (₹)	5.5	15.7	19.2	28.6
Price-ABV (x)	5.8	2.0	1.7	1.1
EPS (₹)	1.3	2.4	3.2	2.2‡
Change (%)	NA	-	36.5	
Price-Earnings (x)	24.8	13.6	9.9	7.4

IREDA

Source: Company RHP, MOFSL

*All ratios are annualized & calculated at the upper price band of INR32

Not annualized

Ratios

THINK EQUITY THINK MOTILAL OSWAL

Explanation of Investment Rating	
Investment Rating	Expected return (over 12-month)
BUY	>=15%
SELL	< - 10%
NEUTRAL	> - 10 % to 15%
UNDER REVIEW	Rating may undergo a change
NOT RATED	We have forward looking estimates for the stock but we refrain from assigning recommendation

Disclosures:

The following Disclosures are being made in compliance with the SEBI Research Analyst Regulations 2014 (herein after referred to as the Regulations).

Motilal Oswal Financial Services Ltd. (MOFSL) is a SEBI Registered Research Analyst having registration no. INH000000412. MOFSL, the Research Entity (RE) as defined in the Regulations, is engaged in the business of providing Stock broking services, Depository participant services & distribution of various financial products. MOFSL is a listed public company, the details in respect of which are available on www.motilaloswal.com. MOFSL is registered with the Securities & Exchange Board of India (SEBI) and is a registered Trading Member with National Stock Exchange of India Ltd. (NSE) and Bombay Stock Exchange Limited (BSE), Multi Commodity Exchange of India Limited (MCX) and National Commodity & Derivatives Exchange Limited (NCDEX) for its stock broking activities & is Depository participant with Central Depository Services Limited (ICDL) National Securities Depository Limited (INSDL),NERL, COMRIS and CCRL and is member of Association of Mutual Funds of India (AMFI) for distribution of financial products and Insurance Regulatory & Development Authority of India (IRDA) as Corporate Agent for insurance products. Details of associate entities of Motilal Oswal Financial Services Ltd. are available on the website at http://onlinereports.motilaloswal.com/Dormant/documents/Associate%20Details.pdf

The process of the month of the month of the month immediately preceding the date of publication of the Research Report or date of the public appearance. MOFSL and its associates and/or Research Analyst, PublishViewLitigation.aspx conflict of interests at the time induced processing inclusion processing inclusion and the interest of a balance of a bal

- received any compensation/other benefits from the subject company of this report b)
- managed or co-managed public offering of securities from subject company of this research report, received compensation for investment banking or merchant banking or brokerage services from subject company of this research report, c)
- d) received compensation for products or services other than investment banking or merchant banking or brokerage services from the subject company of this research report.
- MOFSL and it's associates have not received any compensation or other benefits from the subject company or third party in connection with the research report. Subject Company may have been a client of MOFSL or its associates during twelve months preceding the date of distribution of the research report.
- Research Analyst may have served as director/officer/employee in the subject company.
- MOFSL and research analyst may engage in market making activity for the subject company.
 MOFSL and its associate company(ies), and Research Analyst and their relatives from time to time may have:

a) a long or short position in, act as principal in, and buy or sell the securities or derivatives thereof of companies mentioned herein.

(b) be engaged in any other transaction involution (such securities and earn brokerage or other companiation interference) as a market maker in the financial instruments of the company([es] discussed herein or act as an advisor or lender/borrower to such company([es] or may have any other potential conflict of interests with respect to any recommendation and other related information and opinions.; however the same shall have no bearing whatsoever on the specific recommendations made by the analyst(s) are completely independent of the views of the associates of MOFSL even though there might exist an inherent conflict of interest in some of the stocks mentioned in the research report.

Above disclosures include beneficial holdings lying in demat account of MOFSL which are opened for proprietary investments only. While calculating beneficial holdings, It does not consider demat accounts which are opened in name of MOFSL for other purposes (i.e. holding client securities, collaterals, error trades etc.). MOFSL also earns DP income from clients which are not considered in above disclosures. To enhance transparency, MOFSL has incorporated a Disclosure of Interest Statement in this document. This should, however, not be treated as endorsement of the views expressed in the report. MOFSL and / or its affiliates do and seek to do business including

investment banking with companies covered in its research reports. As a result, the recipients of this report should be aware that MOFSL may have a potential conflict of interest that may affect the objectivity of this report.

Terms & Conditions This report has been prepared by MOFSL and is meant for sole use by the recipient and not for circulation. The report and information contained herein is strictly confidential and may not be altered in any way, transmitted to, copied or distributed, in part or in whole, to any other person or to the media or reproduced in any form, without prior written consent of MOES. The report is based on the facts, figures and information that are considered true, correct, reliable and accurate. The intent of this report is not recommendatory in nature. The information is obtained from publicly available media or other sources believed to be reliable. Such information has not been independently verified and no guaranty, representation of warranty, express or implied, is made as to its accuracy, completeness or correctness. All such information and opinions are subject to change without notice. The report is prepared solely for informational purpose and does not constitute an offer document or solicitation of offer to buy or sell or subscribe for securities or other financial instruments for the clients. Though disseminated to all the customers simultaneously, not all customers may receive this report at the same time. MOFSL will not treat recipients as customers by virtue of their receiving this report. Analyst Certification

The views expressed in this research report accurately reflect the personal views of the analyst(s) about the subject securities or issues, and no part of the compensation of the research analyst(s) was, is, or will be directly or indirectly related to the specific recommendations and views expressed by research analyst(s) in this report. Aditya Birla Capital

Disclosure of Interest Statement Analyst ownership of the stock No

A graph of daily closing prices of securities is available at www.nseindia.com, www.bseindia.com. Research Analyst views on Subject Company may vary based on Fundamental research and Technical Research. Proprietary trading desk of MOFSL or its associates maintains arm's length distance with Research Team as all the activities are segregated from MOFSL research activity and therefore it can have an independent view with regards to subject company for which Research Team have expressed their views Regional Disclosures (outside India)

This report is not directed or intended for distribution to or use by any person or entity resident in a state, country or any jurisdiction, where such distribution, publication, availability or use would be contrary to law, regulation or which would subject MOFSL & its group companies to registration or licensing requirements within such jurisdictions. For Hong Kong:

This report is distributed in Hong Kong by Motilal Oswal capital Markets (Hong Kong) Private Limited, a licensed corporation (CE AYY-301) licensed and regulated by the Hong Kong Securities and Futures Commission (SFC) pursuant to the Securities and Futures Ordinance (Chapter 571 of the Laws of Hong Kong) "SFO". As per SEBI (Research Analyst Regulations) 2014 Motilal Oswal Financial Services Limited (SEBI Reg No. INH000000412) has an agreement with Motilal Oswal capital Markets (Hong Kong) Private Limited for distribution of research report in Hong Kong. This report is intended for distribution only to "Professional Investors" as defined in Part I of Schedule 1 to SFO. Any investment or investment activity to which this document relates is only available to professional investor and will be engaged only with professional investors." Nothing here is an offer or solicitation of these securities, products and services in any jurisdiction where their offer or sale is not qualified or exempt from registration. The Indian Analyst(s) who compile this report is/are not located in Hong Kong & are not conducting Research Analysis in Hong Kong.

For U.S.

MOTILL Oswal Financial Services Limited (MOFSL) is not a registered broker - dealer under the U.S. Securities Exchange Act of 1934, as amended (the"1934 act") and under applicable state laws in the United States. In addition MOFSL is not a registered investment adviser under the U.S. Investment Advisers Act of 1940, as amended (the "Advisers Act" and together with the 1934 Act, the "Acts), and under applicable state laws in the United States. Accordingly, in the absence of specific exemption under the Acts, any broker age and investment services provided by MOFSL, including the products and services described herein are not available to or interded for U.S. persons. This report is interded for distribution only to "Major Institutional Investors" as defined by Rule 15a-6(b)(4) of the Exchange Act and interpretations thereof by SEC (henceforth referred to as "major institutional investors"). This document must not be acted on or relied on by persons who are not major institutional investors. Any investment or investment activity to which this document relates is only available to major institutional investors and will be engaged in only with major institutional investors. In reliance on the exemption from registration provided by Rule 15a-6 of the U.S. Securities Exchange Act of 1934, as amended (the "Exchange Act") and interpretations thereof by the U.S. Securities and Exchange Commission ("SEC") in order to conduct business with institutional Investors based in the U.S., MOFSL has entered into a chaperoning agreement with a U.S. registered broker-dealer, Motilal Oswal Securities International Private Limited. ("MOSIPL"). Any business interaction pursuant to this report will have to be executed within the provisions of this chaperoning agreement. The Research Analysts contributing to the report may not be registered /qualified as research analyst with FINRA. Such research analyst may not be associated persons of the U.S. registered broker-dealer, MOSIPL, and therefore, may not be subject to NASD rule 2711 and NYSE Rule 472 restrictions on communication with a subject company, public appearances and trading securities held by a research analyst account.

For Singapore

In Singapore, this report is being distributed by Motilal Oswal Capital Markets Singapore Pte Ltd ("MOCMSPL") (Co.Reg. NO. 2011294012) which is a holder of a capital markets services license and an exempt financial adviser in Singapore, as per the approved manageore in the paragraph 9 of Third Schedule of Securities and Futures Act (CAP 239) and Paragraph 11 of First Schedule of Financial Advisors Act (CAP 110) provided to MOCMSPL by Monetary Authority of Singapore. Persons in Singapore should contact MOCMSPL in respect of any matter arising from, or in connection with this report/publication/communication. This report is distributed solely to persons who qualify as "Institutional Investors", of which is more of whom may consist of "accredited" institutional investors as defined in section 4A(1) of the Securities and Futures Act, Chapter 289 of Singapore ("the SFA"). Accordingly, if a Singapore person is not or ceases to be such an institutional investor, such Singapore Person must immediately discontinue any use of this Report and inform MOCMSPL

. Disclaimer

This report is intended for distribution to Retail Investors.

The report and information contained herein is strictly confidential and meant solely for the selected recipient and may not be altered in any way, transmitted to, copied or distributed, in part or in whole, to any other person or to the media or reproduced in any form, without prior written consent. This report and information herein is solely for informational purpose and may not be used or considered as an offer document or solicitation of offer to buy or sell or subscribe for securities or other financial instruments. Nothing in this report constitutes investment, legal, accounting and tax advice or a representation that any investment or strategy is suitable or appropriate to your specific circumstances. The securities discussed and opinions expressed in this report may not be suitable for all investors, who must make their own investment decisions, based on their own investment objectives, financial positions and needs of specific recipient. This may not be taken in substitution for the exercise of independent judgment by any recipient. Each recipient of this document should make such investigations as it deems necessary to arrive at an independent evaluation of an investment in the securities of companies referred to in this document (including the merits and risks involved), and should consult its own advisors to determine the merits and risks of such an investment discussed or views expressed may not be suitable for all investors. Certain transactions -including those involving futures, options, another derivative products as well as non-investment grade securities - involve substantial risk and are not suitable for all investors. No representation or warranty, express or implied, is made as to the accuracy, completeness or fairness of the information and opinions contained in this document. The Disclosures of Interest Statement incorporated in this document is provided solely to enhance the transparency and should not be treated as endorsement of the views expressed in the report. This information is subject to change without any prior notice. The Company reserves the right to make modifications and alternations to this statement as may be required from time to time without any prior approval. MOFSL, its associates, their directors and the employees may from time to time, effect or have effected an own account transaction in, or deal as principal or agent in or for the securities mentioned in this document. They may perform or seek to perform investment banking or other services for, or solicit investment banking or other business from, any company referred to in this report. Each of these entities functions as a separate, distinct and independent of each other. The recipient should take this into account before interpreting the document. This report has been prepared on the basis of information that is already available in publicly accessible media or developed through analysis of MOFSL. The views expressed are those of the analyst, and the Company may or may not subscribe to all the views expressed therein. This document is being supplied to you solely for your information and may not be reproduced, redistributed or passed on, directly or indirectly, to any other person or published, copied, in whole or in part, for any purpose. This report is not directed or intended for distribution to, or use by, any preson or entity who is a citizen or resident of located in any locality, state, country or other jurisdiction, where such distribution, publication, availability or use would be contrary to law, regulation or which would subject MOFSL to any registration or licensing requirement within such jurisdiction. The securities described herein may or may not be eligible for sale in all jurisdictions or to cretatin category of investors. Persons in whose possession in this document may come are required to inform themselves of and to observe such distribution. Neither the Firm, not its directors, employees, agents or representatives shall be liable for any damages whether direct or indirect, incidental, special or consequential including lost revenue or lost profits that may arise from or in connection with the use of the information. The person accessing this information specifically agrees to exempt MOFSL or any of its affiliates or employees from, any and all responsibility/liability arising from such misuse and agrees not to hold MOFSL or any of its affiliates or employees free and harmless from all losses, costs, damages, expenses that may be `suffered by the person accessing this information due to any errors and delays.

Investment in securities market are subject to market risks. Read all the related documents carefully before investing

Registration granted by SEBI and certification from NISM in no way guarantee performance of the intermediary or provide any assurance of returns to investors. Registration Office Address: Motilal Oswal Tower, Rahimtullah Sayani Road, Opposite Parel ST Depot, Prabhadevi, Mumbai-400025; Tel No.: 022 - 71934200 / 71934263; www.motilaloswal.com. Correspondence Address: Palm Spring Centre, 2nd Floor, Palm Court Complex, New Link Road, Malad (West), Mumbai- 400 064, Tel No: 022 71881000, Details of Compliance Officer; Neerai Agarwal, Email Id; na@motilaloswal.com, Contact No: 022-40548085.

Grievance Redressal Cell:

Contact Person Contact No. Email ID

022 40548000 / 022 67490600 guery@motilaloswal.com Ms. Hemangi Date

 Ms. Kumud Upadhyay
 022 40548082

 Mr. Ajay Menon
 022 40548083
 servicehead@motilaloswal.com am@motilaloswal.com Mr. Ajay Menon

Min Apple Ministration of the second Financial Services Ltd. is a distributor of Mutual Funds, PMS, Fixed Deposit, Insurance, Bond, NCDs and IPO products. Customer having any query/feedback/ clarification may write to query@motilaloswal.com. In case of grievances for any of the services rendered by Motilal Oswal Financial Services Limited (MOFSL) write to grievances@motilaloswal.com, for DP to

dpgrievances@motilaloswal.com.