



IPO NOTE: ESSEN SPECIALITY FILMS LIMITED

IPO NOTE: SUBSCRIBE FOR LISTING GAIN

IPO Opening Date	June 23, 2023
IPO Closing Date	June 27, 2023
Issue Type	Book Built Issue IPO
Face Value	₹10 per equity share
Price	₹101 to ₹107 per equity share
Market Lot	1200 Shares
Listing At	NSE SME
Issue Size	6,199,200 Equity Shares of ₹10
	(aggregating up to ₹66.33 Cr)
Fresh Issue	4,699,200 shares
Offer for Sale	1,500,000 shares of ₹10
Offer Reserved for the Market Maker	up to 3,10,800 Equity Shares
Net Offer to the Public	up to 58,88,400 Equity Shares

Essen Speciality Films IPO Reservation

QIB Shares Offered	Not more than 50.00% of the Net offer
NII (HNI) Shares Offered	Not less than 15.00% of the Offer
Retail Shares Offered	Not less than 35.00% of the Offer

Essen Speciality Films IPO Timetable (Tentative)

Essen Speciality Films IPO opens on Jun 23, 2023, and closes on Jun 27, 2023.

Event	Tentative Date		
Opening Date	Friday, 23 June 2023		
Closing Date	Tuesday, 27 June 2023		
Basis of Allotment	Monday, 3 July 2023		
Initiation of Refunds	Tuesday, 4 July 2023		
Credit of Shares to Demat	Wednesday, 5 July 2023		
Listing Date	Thursday, 6 July 2023		
Cut-off time for UPI	5 PM on Jun 27, 2023		
mandate confirmation			

Essen Speciality Films IPO Lot Size

Application	Lots	Shares	Amount
Retail (Min)	1	1200	₹121,200
Retail (Max)	1	1200	₹128,400
HNI (Min)	2	2400	₹256,800





Present Offer	Equity Shares Offered	Amount in Crores (Upper Band)
Total Equity Shares Offered	61,99,200	66.33
The Offer Consists of :		
Fresh Issue	46,99,200	50.28
Offer for Sale	15,00,000	16.05
Offer Reserved for		
Market Maker	3,10,800	3.33
Net offer to the Public	58,88,400	63.01
Out of which		
Anchor Investor portion	17,65,200	18.89
Allocation to Mutual Funds	58,860	0.63
Allocation excluding to Mutual funds	11,18,340	11.97
Non-Institutional Portion	8,84,400	9.46
Retail Portion	20,61,600	22.06

Objects of the offer

- Prepayment or repayment of all or a portion of certain outstanding borrowings availed by the Company;
- Funding the working capital requirements of the Company; and General corporate purposes

Summary of Business

The company is a manufacturer and exporter of specialized plastic products in the home improvement and home furnishing industry, to renowned multinational modern trade retailers, such as IKEA, Walmart, Kmart, Bed Bath & Beyond, Rusta, Runsven, Kohl's, Kroger etc. The Company has been recognized as a 'two star export house' by Ministry of Commerce & Industry, Government of India. The Company operates a fully-integrated, sustainable and technologically advanced manufacturing unit, which has been certified to be compliant with the requirements of ISO 9001:2015. The Company is part of the Rajoo Group, which is headed by its promoter group company, Rajoo Engineers Limited. It is listed on the BSE Limited since October 24, 1994 and had a total market capitalization of 270.67 Crore as of June 9, 2023.

Investment Rationale

- ISO 9001:2015 A fully-integrated, sustainable and Technologically advanced manufacturing unit with Total Installed Capacity- 9450 (MTPA)
- Exports to 24 Countries. Owing to the quality of its products, Its products are retailed at some of the most recognized and reputed International brands
- Wide-spread domestic and international market presence
- Cater to market of 7 Categories Bath Area, Kitchen & Dinning, Home Décor, Storage and Organization, Fitness & Lifestyle, Outdoor & Utility





- Comprehensive product portfolio enables us to serve customers spread across diverse industry verticals
- Technology backed infrastructure to support innovative and quality solutions
- Developed an automated assembly process to manufacture products with recycled plastic and minimum labour
- Developed a product development process to make a product Toxic Volatile Organic Compound ("TVOC") compliant
- 20+ Years plastic processing expertise. All of its customers trust its solid brand. It constantly expand and value enduring relationships. Leading position as a producer and exporter of items made of sustainable plastic.

SUMMARY OF FINANCIAL INFORMATION

RESTATED CONSOLIDATED STATEMENT OF PROFIT AND LOSS

(₹ in lakhs)

Particulars	31 March 2023	31 March 2022	31 March 2021
Revenue from Operations	11,861.18	11,743.58	9,577.70
Other Income	186.91	113.59	103.08
Total Income	12,048.09	11,857.17	9,680.78
Expenses			
Cost of Material Consumed	8,225.50	8,555.72	5,883.01
Purchases of Stock in Trade	-	0.23	4.69
Change in Inventories of work in progress and finished	(881.03)	(593.93)	(230.64)
goods			
Employee Benefit Expenses	1,273.08	1,308.46	966.38
Finance Costs	261.52	284.28	100.64
Depreciation and Amortization Expenses	374.32	394.69	625.07
Other Expenses	1,362.89	1,220.78	1,096.04
Total expenses	10,616.28	11,170.23	8,445.18
Profit/(Loss) before Exceptional and Extraordinary	1,431.81	686.94	1,235.60
Item and Tax			
Exceptional Item	-	-	-
Profit/(Loss) before Extraordinary Item and Tax	1,431.81	686.94	1,235.60
Extraordinary Item	-	-	-
Profit/(Loss) before Tax	1,431.81	686.94	1,235.60
Tax Expenses			
- Current Tax	351.95	178.27	398.72
- Deferred Tax	(257.37)	(8.23)	(76.85)
Profit/(Loss) after Tax	1,337.23	516.90	913.73
Earnings Per Share (Face Value per Share Rs.10 each)	-		
-Basic	8.36	3.23	5.71
-Diluted	8.36	3.23	5.71





RESTATED CONSOLIDATED STATEMENT OF ASSETS AND LIABILITIES

(₹ in lakhs)

Particulars	31 March 2023	31 March 2022	31 March 2021
I. EQUITY AND LIABILITIES			
(1) Shareholders' funds			
(a) Share Capital	1,600.00	1,600.00	100.00
(b) Reserves and Surplus	6,961.89	5,624.66	6,607.76
Total	8,561.89	7,224.66	6,707.76
(2) Non-current liabilities			
(a) Long-term Borrowings	324.42	353.91	-
(b) Deferred Tax Liabilities (net)	218.41	475.78	484.01
Total	542.83	829.69	484.01
(3) Current liabilities			
(a) Short-term Borrowings	332.98	2,229.09	1,541.36
(b) Trade Payables			
- Due to Micro and Small Enterprises	129.24	58.92	24.26
- Due to Others	906.84	1,196.35	1,243.73
(c) Other Current Liabilities	250.42	209.74	255.38
(d) Short-term Provisions	246.62	110.83	183.75
Total	1,866.10	3,804.93	3,248.48
Total Equity and Liabilities	10,970.82	11,859.28	10,440.25
II. ASSETS			
(1) Non-current assets			
(a) Property, Plant and Equipment and Intangible Assets			
(i) Property, Plant and Equipment	4,345.31	4,437.94	4,090.44
(ii) Intangible Assets	0.87	0.87	0.87
(iii) Capital Work-in-progress	41.35	21.75	
(b) Non-current Investments	2.93	2.93	2.93
(c) Long term Loans and Advances	114.82	114.82	114.85
(d) Other Non-current Assets	3.68	3.73	6.18
Total	4,508.96	4,582.04	4,215.26
(2) Current assets			
(a) Inventories	3,012.56	3,211.51	1,606.27
(b) Trade Receivables	1,690.15	1,440.44	1,424.03
(c) Cash and Cash Equivalents	535.25	405.60	1,056.58
(d) Short-term Loans and Advances	1,010.57	1,852.89	2,089.94
(e) Other Current Assets	213.34	366.80	48.16
Total	6,461.86	7,277.23	6,224.98
Total Assets	10,970.82	11,859.28	10,440.24

Its earnings per share (EPS) stood at Rs 8.36 per share in FY23. The same was Rs 3.23 per share and Rs 5.71 per share in FY22 and FY21. Thus, at the upper limit of the price band at Rs 107, the issue will command a valuation of 13 times its earnings. The Average Industry P/E is 43.65. Its Gross Profit Margin increase from 21.4% in FY 21 to 26.82 in FY 23. Its Net Profit Margin increases from 9.93 % in FY 21 to 11.42% in FY 23. Its solvency ratio stood at 0.06 in FY 23 and ROCE stood at 12.19%. Its RONW stood at 15.62% in FY 23. Net Asset Value (NAV) per Equity Share as on March 31, 2023 is 53.51.



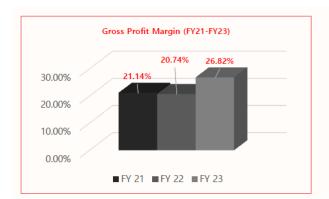


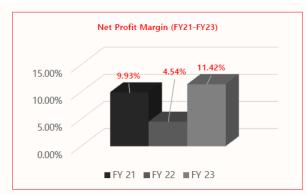
Comparison of Accounting Ratios with Industry Peers

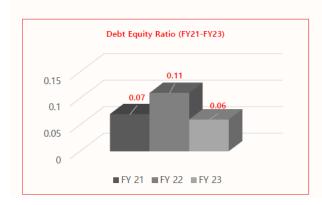
The following peer group has been determined on the basis of companies listed on Indian stock exchanges, whose business profile is comparable to its businesses

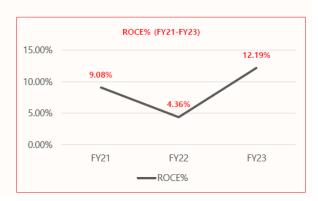
Name of the Company	CMP*	EPS (₹)	Face Value (₹)	P/E Ratio*	RoNW (%)	NAV Per Share	Total Income (₹ in Lakhs)
Peer Group							
Shaily Engineering Plastics	1,321	38.32	10.00	40.43	40.14%	436.56	57,653.42
Limited							
Supreme Industries Limited	2,820	60.18	2.00	46.88	21.14%	302.68	9,28,335.00
0 0 00		0.00	40.00		4.5 2001	CO C4	40 0 40 00

Although the Company has experienced negative cash flow in the past and may continue to do so in the future, which could have a material adverse effect on its business, prospects, financial condition, cash flows and results of operations.









By looking at the financial results, margin analysis, solvency ratio analysis Investor can subscribe it for listing gains and subsequent appreciation of share prices in near future.





Disclosures & Disclaimers

BNK Securities Pvt. Ltd (hereinafter referred as BNK) is the member of NSE, BSE, Metropolitan Stock Exchange of India td. and a Depository Participant of CDSL. The company registered as CAT – I Merchant Banker. It provides broking services to a lot of high net worth investors, corporate and business houses, financial institutions, banks and mutual funds. It is also involved in distribution of financial products and provides depository services & Merchant Banking Services.

- 1) This research report/publication ("Report") is for the personal information of the authorized recipient(s) and is not for public distribution and should not be reproduced or redistributed to any other person or in any form without BNK's prior permission. The information provided in the Report is from publicly available data, which we believe, are reliable. While reasonable endeavors have been made to present reliable data in the Report so far as it relates to current and historical information, but BNK does not guarantee the accuracy or completeness of the dat in the Report. Accordingly, BNK or any of its connected persons including its directors or subsidiaries or associates or employees shall not be in any way responsible for any loss or damage that may arise to any person from any inadvertent error in the information contained, views and opinions expressed in this publication.
- Past performance should not be taken as an indication or guarantee of future performance, and no representation or warranty, express or implied, is made regarding future performance. Information, opinions and estimate contained in this report reflect a judgment of its original date of publication by BNK and are subject to change without notice. The price, value of and income from any of the securities or financial instruments mentioned in this report can fall as well as rise. The value of securities and financial instruments is subject to exchange rate fluctuation that may have a positive or adverse effect on the price or income of such securities or financial instruments.
- 3) The Report also includes analysis and views of our research team. The Report is purely for information purposes and does not interpret to be investment recommendation/advice or an offer or solicitation of an offer to buy/sell any securities. The opinions expressed in the Report are our current opinions as of the date of the Report and may be subject to change from time to time without notice. BNK or any persons connected with it do not accept any liability arising from the use of this document.
- 4) All Technical calls are short term in nature it may varies depends upon market ups and downs. All Fundamental calls are Long term in Nature. The Company and its Research Analyst does not hold any position on this particular call.
- 5) Investors should not solely rely on the information contained in this Report and must make investment decisions based on their own investment objectives, judgment, risk profile and financial position. The recipients of this Report may take professional advice before acting on this information.
- 6) BNK has other business segments / divisions with independent research teams separated by 'Chinese walls' catering to different sets of customers having varying objectives, risk profiles, investment horizon, etc and therefore, may at times have, different and contrary views on stocks, sectors and markets.
- 7) This report is not directed or intended for distribution to, or use by, any person or entity who is a citizen or resident of or located in any locality, state, country or other jurisdiction, where such distribution, publication, availability or use would be contrary to local law, regulation or which would subject BNK and its affiliates to any registration or licensing requirement within such jurisdiction. The securities described herein may or may not be eligible for sale in all jurisdictions or to certain category of investors. Persons in whose possession this Report may come are required to inform themselves of and to observe such restrictions.
- As BNK along with its associates, are engaged in various financial services business and so might have financial, business or other interests in other entities including the subject company(ies) mentioned in this Report. However, BNK encourages independence in preparation of research report and strives to minimize conflict in preparation of research report. BNK and its associates did not receive any compensation or other benefits from the subject company(ies) mentioned in the Report or from a third party in connection with preparation of the Report. Accordingly, BNK and its associates do not have any material conflict of interest at the time of publication of this Report.
 - As BNK and its associates are engaged in various financial services business, it might have:-
- (a) received any compensation (except in connection with the preparation of this Report) from the subject company in the past twelve months; (b) managed or co-managed public offering of securities for the subject company in the





past twelve months; (c) received any compensation for investment banking or merchant banking or brokerage services from the subject company in the past twelve months; (d) received any compensation for products or services other than investment banking or merchant banking or brokerage services from the subject company in the past twelve months; (e) engaged in market making activity for the subject company.

- 9) BNK and its associates collectively do not own (in their proprietary position) 1% or more of the equity securities of the subject company mentioned in the report as of the last day of the month preceding the publication of the research report.
- 10) BNK and its associates are also engaged in proprietary investments and trading. The research division maintains a Chinese wall between itself and the trading division. It may happen that the proprietary desk may have a trade which may be different from the recommendation made in this report.
- 11) The Research Analyst engaged in preparation of this Report or his/her relative:- (a) does not have any financial interests in the subject company (ies) mentioned in this report; (b) does not own 1% or more of the equity securities of the subject company mentioned in the report as of the last day of the month preceding the publication of the research report; (c) does not have any other material conflict of interest at the time of publication of the research report.
- 12) The Research Analyst engaged in preparation of this Report:- (a) has not received any compensation from the subject company in the past twelve months; (b) has not managed or co-managed public offering of securities for the subject company in the past twelve months; (c) has not received any compensation for investment banking or merchant banking or brokerage services from the subject company in the past twelve months; (d) has not received any compensation for products or services other than investment banking or merchant banking or brokerage services from the subject company in the past twelve months; (e) has not received any compensation or other benefits from the subject company or third party in connection with the research report; (f) has not served as an officer, director or employee of the subject company; (g) is not engaged in market making activity for the subject company.
- 13) BNK accepts responsibility for the contents of this research report, subject to the terms set out below, to the extent that it is delivered to a U.S. person other than a major U.S. institutional investor. The analyst whose name appears in this research report is not registered or qualified as a research analyst with the Financial Industry Regulatory Authority ("FINRA") and may not be an associated person of BNK and, therefore, may not be subject to applicable restrictions under FINRA Rules on communications with a subject company, public appearances and trading securities held by a research analyst account. We submit that no material disciplinary action has been taken on BNK by any regulatory authority impacting Equity Research Analysis.

"Investment in securities market are subject to market risks. Read all the related documents carefully before investing.".

"Registration granted by SEBI, membership of BASL (in case of IAs) and certification from NISM in no way guarantee performance of the intermediary or provide any assurance of returns to investors."

Name, Qualification and Certification of Research Analyst:

- 1. Santanu Banerjee (MBA Finance)
- 2. Rachit Khandelwal (Master in Economic Analysis and Financial Management)

BNK Securities Pvt. Ltd. CIN No.:U67120WB1995PTC071182

Corporate Office - BNK Securities Pvt. Ltd, 2 Palm Avenue, Mayfair Tower, Kolkata - 700019 Mumbai Office

B/105, Crystal Plaza Premises, 1st Floor, New Link Road Oshiwara, Andheri West, Mumbai 400053, Mumbai Office

1st Floor Bouna Casa Building, Homji Street, Fort, Mumbai – 400 001

Jaipur Offices

Khetan Bhawan, M.I.Road, Jaipur-302001.

SEBI Regn. No.: Stock Broker: INZ000220037, Research Analyst: Reg no INH300003520, DP-CDSL: IN-DP-CDSL-508-2009, CAT-IMERCHANTBANKER: MB/INM000011641, IRDA/IR2/2013/078