# **Aeroflex Industries Ltd.**

Equipment | India

**IPO** | 21 August 2023



# **Manufacturer of Flexible Flow Solution Products**

### **About the Company**

Aeroflex Industries, a subsidiary of SAT Industries manufactures and supplies environment-friendly metallic flexible flow solution products like multiple variety of hoses, tubes and hose assemblies. The company's clientele includes distributors, fabricators, maintenance repair and operations companies (MROs), original equipment manufacturers (OEMs), and companies operating in a wide range of industries. Moreover, the company has recently forayed into manufacturing products made of bronze. The company's products replace flow solutions made of rubber and polymers. Flexible flow solutions made with stainless steel corrugation are becoming a preferred solution because of their advantages. The company is coming up with an IPO comprising of fresh issue of ~15mn shares and OFS of ~17.5mn shares, aggregating to a total of ~Rs3.5bn.

### **Diversified Product Portfolio**

The company's product list includes braided hoses, unbraided hoses, solar hoses, gas hoses, vacuum hoses, braiding, interlock hoses, hose assemblies, lancing hose assemblies, jacketed hose assemblies, exhaust connectors, exhaust gas recirculation (EGR) tubes, expansion bellows, compensators, and related end fittings. As on Mar'23, the company recorded more than 1,700 Product SKUs (Stock Keeping Units) in its product portfolio. The company exports its products to 80+ countries including Europe, the USA and others. It supplies products to a wide spectrum of industries for the controlled flow of all forms of substances including air, liquid and solid. Flexible flow solutions play a critical role in the transfer of substances (air, liquid and solid) in any industrial or commercial ecosystem, connecting the origin and end points of various processes.

### **Manufacturing Facility with Multiple Certifications**

Its manufacturing facility is located at Taloja, Navi Mumbai, Maharashtra, and is spread across nearly 3.6 lakhsq. ft of area. The facility is certified with Annex III, Module H of Directive 97/23/EC on pressure equipment, management system as per ISO 9001:2015, environmental management systemISO 14001:2015, ISO 45001:2015 (occupational health &safety), testing certificate gas hoses1/2" NB Hose Assembly, NABL ISO /IEC 17025:2017, statement of 153 conformity for design, manufacturing, and testing of SS corrugated flexible hose assembly, statement of conformity for quality procedures applied standard EN ISO 10380:2012 and BS 6501-1 (E:2004), certificate of design assessment required for quality management systems, environmental management systems, health and safety management systems.

### **Financials in Brief**

On the financial front, PTL has reported a turnover of Rs1448.4mn, Rs2409.9mn and Rs2694.8mn for FY21, FY22 and FY23 respectively. The company reported profit of Rs60.1mn, Rs275.1mn and Rs301.5mn for the respective periods. It has recorded a healthy Revenue, EBITDA and PAT CAGR of 36%, 56% and 126% respectively over FY21-23. For the last three fiscals, the company has reported an average EPS of Rs. 2.21 and an average RoNW of 25.56%.

### **Our View**

On FY23 financials, the IPO is valued at 42x P/E, 26.6xEV/EBITDA and 5.3x EV/Sales. The company is likely to benefit from growth prospects in traditional industrial segments like manufacturing, automotive, oil &gas among others as well as emerging industries likesolar, lithium-Ion battery management and robotics among others. Moreover, a strong track record of commercialising and scaling up new products and R&D capabilities puts the company in a good position to capture the requirements of diverse end user industrial sectors. In view of diversified product portfolio, strong financials, global footprint, focus on expanding its capacities, products and R&D capabilities, we recommend a SUBSCRIBE to the issue

IPO Details	
Price Band (Rs)	102-108
Face Value (Rs)	2
Issue Open/Closing Date	22-Aug-23/24-Aug-23
Fresh Issues (mn)	15.0
OFS (mn)	17.5
Total Issue (mn)	32.5
Minimum Bid Qty. (Nos)	130
Issue Size (Rs bn)*	3.51
QIB / HNI / Retail	75%/15%/10%
Implied Market Cap (Rs bn)*	14.0

\*At higher band

#### Object of the Issue

- Repayment of borrowings.
- Funding working capital.
- General corporate purposes.

#### Strengths

- Diversified product portfolio.
- Healthy financial performance.
- Strong global footprint.
- ► Focus on expansion of its products.

#### Key Risk

- Significant import duties or restrictions of relevant jurisdictions.
- Dependent on China for a significant portion of raw material suppliers.
- Continue to depend on a single manufacturing facility.

Shareholding (%)	Pre-Issue	Post-Issue	
Promoters	91.1	67.0	
Others	8.9	33.0	

### **Key Financials**

(Rs mn)	FY21	FY22	FY23
Revenue	1,448	2,408	2,695
EBITDA	223	467	540
EBITDA Margin (%)	15.4	19.4	20.1
PAT	60	275	302
PAT Margin (%)	4.2	11.4	11.2
EPS (Rs)	0.5	2.1	2.3
P/E (x)	182.8	51.6	42.0
EV/EBITDA (x)	64.7	30.6	26.6
EV/Sales (x)	10.0	5.9	5.3
Net Worth	587	862	1,141
RoE (%)	10.2	31.9	26.4
Gross Debt	531	391	450
Net Block	435	464	563
Net Asset Turnover (x)	3.3	5.2	4.8

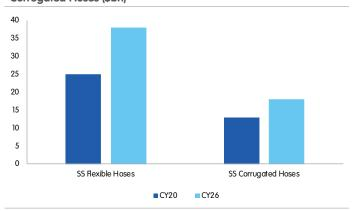
Source: RHP; Noote: \* "based on FY23 annualized nos"

Senior Research Analyst: Vikas Jain

Contact : (022) 41681371 Email : vikas.i.jain@relianceada.com

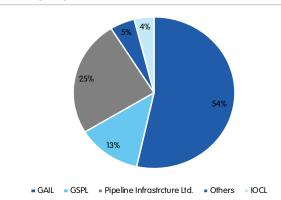
# **Industry Data**

Exhibit 1: Global Market Size of SS Flexible Hoses and SS Corrugated Hoses (\$bn)



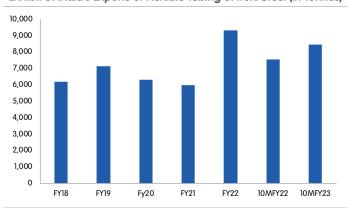
Source: RHP, Dun & Bradstreet

Exhibit 3: Capacity in MMSCMD Share (%)



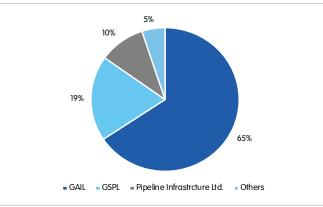
Source: RHP, PPAC statistic

Exhibit 5: India's Exports of Flexible Tubing of Iron/Steel (in Tonnes)



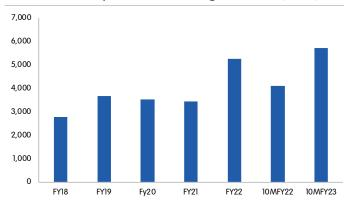
Source: RHP, Ministry of Commerce and Industry, Department of Commerce, Gol

Exhibit 2: Natural Gas Pipeline Infrastructure Share in India (%)



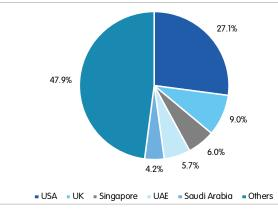
Source: RHP, PPAC statistic

Exhibit 4: India's Exports of Flexible Tubing of Iron/Steel (Rs mn)



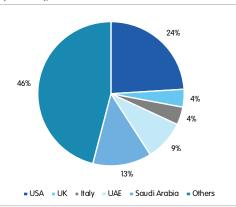
Source: RHP, Ministry of Commerce and Industry, Department of Commerce, Gol

Exhibit 6: Top 5 Countries for India's Exports of Flexible Tubing of Iron/ Steel (Value), FY22



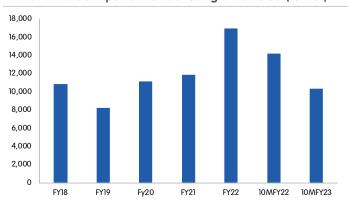
Source: RHP, Ministry of Commerce and Industry, Department of Commerce, Gol

Exhibit 7: Top 5 Countries for India's Exports of Flexible Tubing of Iron/Steel (Volume), FY22



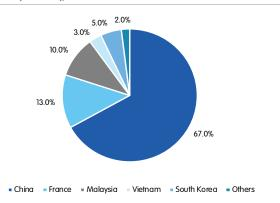
Source: RHP, Ministry of Commerce and Industry, Department of Commerce, Gol

Exhibit 9: India's Import of Flexible Tubing of Iron/Steel (Tonnes)



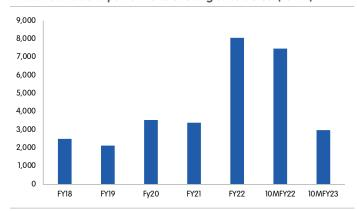
Source: RHP, Ministry of Commerce and Industry, Department of Commerce, Gol

Exhibit 11: Top 5 Countries for India's Import of Flexible Tubing of Iron/Steel (Volume), FY22



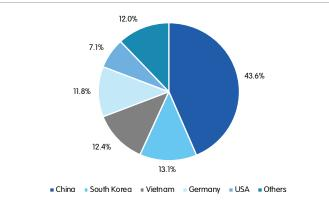
Source: RHP, Ministry of Commerce and Industry, Department of Commerce, Gol

Exhibit 8: India's Import of Flexible Tubing of Iron/Steel (Rs mn)



Source: RHP, Ministry of Commerce and Industry, Department of Commerce, Gol

Exhibit 10: Top 5 Countries for India's Import of Flexible Tubing of Iron/ Steel (Value), FY22



Source: RHP, Ministry of Commerce and Industry, Department of Commerce, Gol



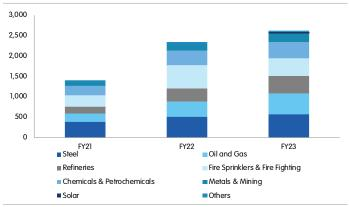
# **Company Data**

### **Exhibit 12: Products**

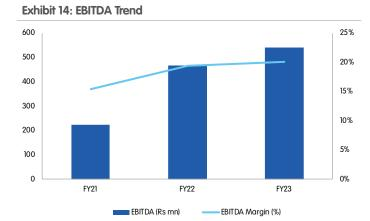


Source: RHP

Exhibit 13: Revenue Trend (Rs mn)

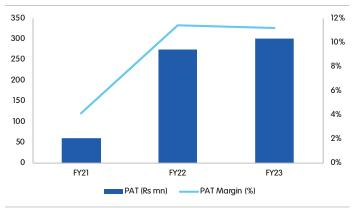


Source: RHP



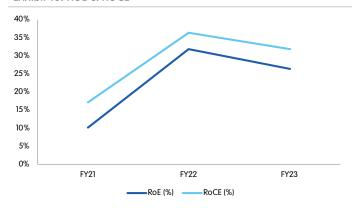
Source: RHP

**Exhibit 15: PAT Trend** 



Source: RHP

Exhibit 16: ROE & ROCE



Source: RHP



### **Disclaimer:**

Reliance Securities Limited (RSL), the broking arm of Reliance Capital is one of the India's leading retail broking houses. Reliance Capital is amongst India's leading and most valuable financial services companies in the private sector. Reliance Capital has interests in asset management and mutual funds, life and general insurance, commercial finance, equities and commodities broking, wealth management services, distribution of financial products, private equity, asset reconstruction, proprietary investments and other activities in financial services. The list of associates of RSL is available on the website www.reliancecapital.co.in. RSL is registered as a Research Analyst under SEBI (Research Analyst) Regulations, 2014

General Disclaimers: This Research Report (hereinafter called 'Report') is prepared and distributed by RSL for information purposes only. The recommendations, if any, made herein are expression of views and/or opinions and should not be deemed or construed to be neither advice for the purpose of purchase or sale of any security, derivatives or any other security through RSL nor any solicitation or offering of any investment /trading opportunity on behalf of the issuer(s) of the respective security(ies) referred to herein. These information / opinions / views are not meant to serve as a professional investment guide for the readers. No action is solicited based upon the information provided herein. Recipients of this Report should rely on information/data arising out of their own investigations. Readers are advised to seek independent professional advice and arrive at an informed trading/investment decision before executing any trades or making any investments. This Report has been prepared on the basis of publicly available information, internally developed data and other sources believed by RSL to be reliable. RSL or its directors, employees, affiliates or representatives do not assume any responsibility for, or warrant the accuracy, completeness, adequacy and reliability of such information / opinions / views. While due care has been taken to ensure that the disclosures and opinions given are fair and reasonable, none of the directors, employees, affiliates or representatives of RSL shall be liable for any direct, indirect, special, incidental, consequential, punitive or exemplary damages, including lost profits arising in any way whatsoever from the information / opinions / views contained in this Report.

**Risks:** Trading and investment in securities are subject to market risks. There are no assurances or guarantees that the objectives of any of trading / investment in securities will be achieved. The trades/ investments referred to herein may not be suitable to all categories of traders/investors. The names of securities mentioned herein do not in any manner indicate their prospects or returns. The value of securities referred to herein may be adversely affected by the performance or otherwise of the respective issuer companies, changes in the market conditions, micro and macro factors and forces affecting capital markets like interest rate risk, credit risk, liquidity risk and reinvestment risk. Derivative products may also be affected by various risks including but not limited to counter party risk, market risk, valuation risk, liquidity risk and other risks. Besides the price of the underlying asset, volatility, tenor and interest rates may affect the pricing of derivatives.

Disclaimers in respect of jurisdiction: The possession, circulation and/or distribution of this Report may be restricted or regulated in certain jurisdictions by appropriate laws. No action has been or will be taken by RSL in any jurisdiction (other than India), where any action for such purpose(s) is required. Accordingly, this Report shall not be possessed, circulated and/or distributed in any such country or jurisdiction unless such action is in compliance with all applicable laws and regulations of such country or jurisdiction. RSL requires such recipient to inform himself about and to observe any restrictions at his own expense, without any liability to RSL. Any dispute arising out of this Report shall be subject to the exclusive jurisdiction of the Courts in India.

**Disclosure of Interest:** The research analysts who have prepared this Report hereby certify that the views /opinions expressed in this Report are their personal independent views/opinions in respect of the securities and their respective issuers. None of RSL, research analysts, or their relatives had any known direct /indirect material conflict of interest including any long/short position(s) in any specific security on which views/opinions have been made in this Report, during its preparation. RSL's Associates may have other potential/material conflict of interest with respect to any recommendation and related information and opinions at the time of publication of research report. RSL, its Associates, the research analysts, or their relatives might have financial interest in the issuer company(ies) of the said securities. RSL or its Associates may have received a compensation from the said issuer company(ies) in last 12 months for the brokerage services.RSL, its Associates, the research analysts or their relatives have not received any compensation or other benefits directly or indirectly from the said issuer company(ies) or any third party in last 12 months in any respect whatsoever for preparation of this report.

The research analysts has served as an officer, director or employee of the said issuer company(ies)?: No

RSL, its Associates, the research analysts or their relatives holds ownership of 1% or more, in respect of the said issuer company(ies).?: No

**Copyright:** The copyright in this Report belongs exclusively to RSL. This Report shall only be read by those persons to whom it has been delivered. No reprinting, reproduction, copying, distribution of this Report in any manner whatsoever, in whole or in part, is permitted without the prior express written consent of RSL.

RSL's activities were neither suspended nor have defaulted with any stock exchange with whom RSL is registered. Further, there does not exist any material adverse order/judgments/ strictures assessed by any regulatory, government or public authority or agency or any law enforcing agency in last three years. Further, there does not exist any material enquiry of whatsoever nature instituted or pending against RSL as on the date of this Report.

Important These disclaimers, risks and other disclosures must be read in conjunction with the information / opinions / views of which they form part of.

RSL CIN: U65990MH2005PLC154052. SEBI registration no. (Stock Broker: INZ000172433, Depository Participants: CDSL IN-DP-257-2016 IN-DP-NSDL-363-2013, Research Analyst: INH000002384); AMFI ARN No.29889.